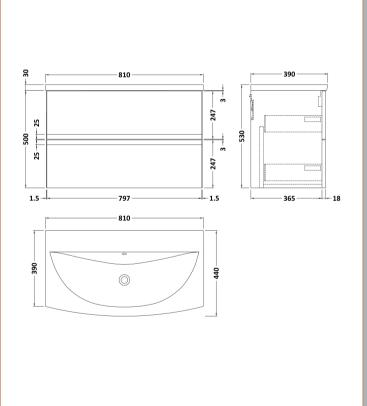
TECHNICAL DATA SHEET

ROXOR

Sales Code: URB1406G Description: 800 W/H 2-Drawer Unit & Basin 4



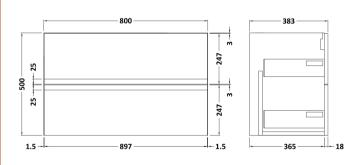


Packaging Details

Barcode: 5056678416068

Sales Code: URB1495 Description: 800 W/H 2-Drawer Unit

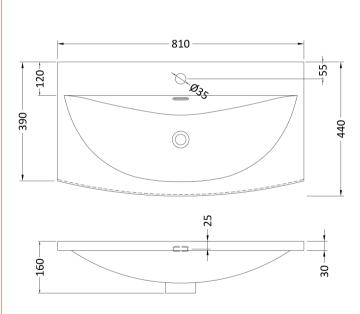




Product Dimensions	
Height (mm):	500
Width (mm):	810
Depth (mm):	383
Nett Weight (kg):	24.5
Packaging Dimensions	
Height (mm):	500
Width (mm):	795
Depth (mm):	383
Gross Weight (kg):	25
Packaging Data	
Box Colour:	Brown Cardboard Box
Box Oty:	1
Label Size:	100 x 50
Label Colour:	White Label
Label Oty:	2
Outer Box Dimensions (If	
	Applicable)
Height (mm): Width (mm):	
Depth (mm):	
Gross Weight (kg): Barcode:	5056678402900
Product Details	5050078402900
	China
Country of Origin:	China No
Fitting Instruction: CE & UKCA:	N/A
FSC Certified Materials:	·
Colour:	Yes Satin Anthracite
Construction Method:	Cam & Wood Dowel
Construction Type:	Rigid
Cabinet Finish:	MFC Painted Matt
Fascia Finish:	Mdf Painted Matt
Cabinet Thickness (mm):	18
Fascia Thickness (mm):	18
Drawer Included:	Yes
Drawer Type:	
No of Shelves:	80mm High Metal Softclose
Hinge Type:	Not Applicable
Hinge Included:	No
	No
Adjustable Legs: Fixings Included:	Yes
Handle Style:	Not Applicable
Waste Shroud:	Yes
Handle Included:	
Handle Type:	No, Not Required Handless
Trandic Type.	Hanutess

Sales Code: NVM045 Description: 800 Curved Basin 1Th





Product Dime	nsions	
Height (mm):	160	
Width (mm):	810	
Depth (mm):	440	
Nett Weight (kg)	: 15	
Packaging Dir	nensions	
Height (mm):	190	
Width (mm):	830	
Depth (mm):	415	
Gross Weight (kg	g): 15.5	
Packaging Da	ta	
Box Colour:	Brown Cardboard Box	
Box Qty:	1	
Label Size:	100 x 50	
Label Colour:	White Label	
Label Qty:	2	
Outer Box Dir	nensions (If Applicable)	
Height (mm):		
Width (mm):		
Depth (mm):		
Gross Weight (kg	x):	
Barcode:	5056462620978	
Product Detai	ls	
Country of Origin	n: China	
Fitting Instruction		
Certification: CE	E & UKCA: No WRAS: N/A WRAS No: N/A	
Product Material	: Vitreous China	
Fixing Supplied:	No	
I ming puppireu.		
Pans/Bidets:	Trap Style: Not Applicable Includes Seat: Not Applicable	
Seats:	Seat Type: Not Applicable Material: Not Applicable	
	Function: Not Included Hinge Type: Not Relevant	
	Hinge Material: Not Applicable	
Cisterns:	Operating Type: Not Applicable Fittings: None Included	
<u> </u>	Lever Type: Not Applicable	
	27.00.000	
Basins:	Tap Hole: One Taphole Chain Stay Hole: No	
	Template: Not Required Waste Type Req: Slotted	
	Overflow Inc: Not Applicable Overflow Cover: Yes	
	Inner Bowl Depth (mm): 125mm	