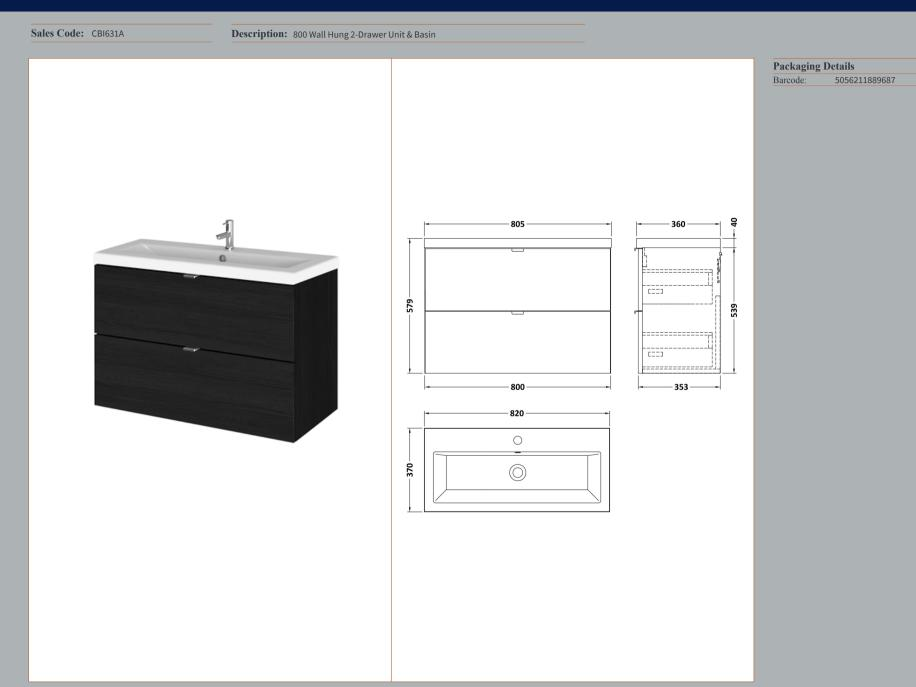
TECHNICAL DATA SHEET

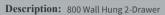




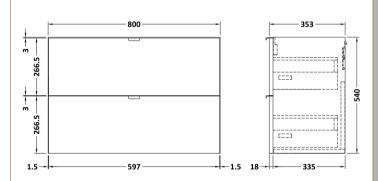
TECHNICAL DATA SHEET

ROXOR

Sales Code: OFF639







Product Dimensions	
Height (mm):	540
Width (mm):	800
Depth (mm):	353
Nett Weight (kg):	25.5
Packaging Dimensions	
Height (mm):	375
Width (mm):	820
Depth (mm):	560
Gross Weight (kg):	26
Packaging Data	
Box Colour:	Brown Cardboard Box
Box Qty:	1
Label Size:	100 x 50
Label Colour:	White Label
Label Qty:	2
Outer Box Dimensions (If	Applicable)
Height (mm):	· · · · · ·
Width (mm):	
Depth (mm):	
Gross Weight (kg):	
Barcode:	5056211816508
Product Details	
Country of Origin:	United Kingdom
Fitting Instruction:	No
CE & UKCA:	N/A
FSC Certified Materials:	Yes
Colour:	Black Woodgrain
Construction Method:	Cam & Wood Dowel
Construction Type:	Rigid
Cabinet Finish:	MFC Textured Woodgrain
Fascia Finish:	MFC Textured Woodgrain
Cabinet Thickness (mm):	18
Fascia Thickness (mm):	18
Drawer Included:	Yes
Drawer Type:	80mm High Metal Softclose
No of Shelves:	0
Hinge Type:	Not Applicable
Hinge Included:	Not Applicable
Adjustable Legs:	No, Not Required
Fixings Included:	Yes
Handle Style:	Modern
Waste Shroud:	Yes
Handle Included:	Yes, Supplied
Handle Type:	Wrapover

TECHNICAL DATA SHEET

ROXOR

Sales Code: CBM315

Description: Ceramic Rear Tap Basin 805X360



	820	1	
		20-00-	
40	del and	370	25
t	40	-	

Product Dime	isions		
Height (mm):	150		
Width (mm):	805		
Depth (mm):	360		
Nett Weight (kg):	12		
Packaging Din	nensions		
Height (mm):	855		
Width (mm):	420		
Depth (mm):	200		
Gross Weight (kg): 12		
Packaging Dat	a		
Box Colour:	Brown Cardboard Box - Printed		
Box Qty:	1		
Label Size:	100 x 50		
Label Colour:	White Label		
Label Qty:	2		
Outer Box Din	nensions (If Applicable)		
Height (mm):			
Width (mm):			
Depth (mm):			
Gross Weight (kg):		
Barcode:	5056211875796		
Product Detail	s		
Country of Origir	n: China		
Fitting Instruction	n: No		
Certification: CE	& UKCA: NO WRAS: N/A WRAS No: N/A		
Product Material:	Vitreous China		
Fixing Supplied:	No		
Pans/Bidets:	Trap Style: Not Applicable Includes Seat: Not Applicable		
Seats:	Seat Type: Not Applicable Material: Not Applicable		
	Function: Not Applicable Hinge Type: Not Applicable		
	Hinge Material: Not Applicable		
Cisterns:	Operating Type: Not Applicable Fittings: Not Applicable		
	Lever Type: Not Applicable		
Basins:	Tap Hole: One Taphole Chain Stay Hole: No		
	Template: Not Required Waste Type Req: Slotted		
	Overflow Inc: Yes Overflow Cover: Yes		
	Overnow me. res Overnow Cover: Yes		