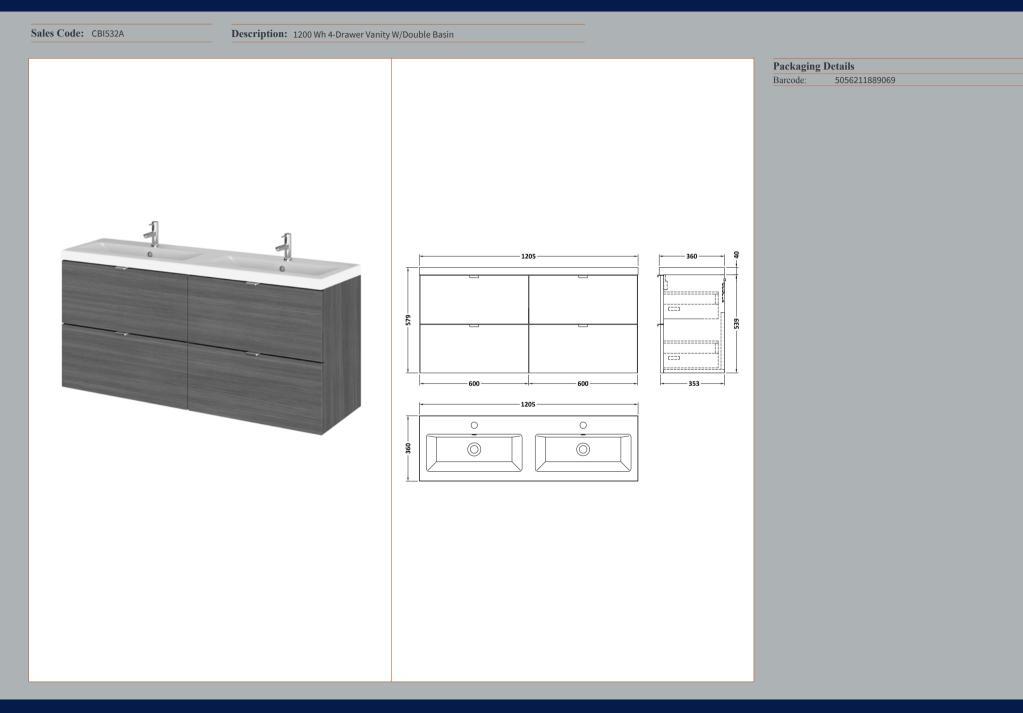
TECHNICAL DATA SHEET





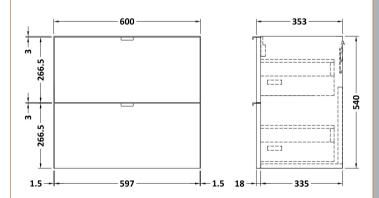
TECHNICAL DATA SHEET

ROXOR

Sales Code: OFF537

Description: 600 2-Drawer Wall Hung Unit





Product Dimensions	
Height (mm):	540
Width (mm):	600
Depth (mm):	353
Nett Weight (kg):	21
Packaging Dimensions	
Height (mm):	375
Width (mm):	620
Depth (mm):	560
Gross Weight (kg):	21.5
Packaging Data	
Box Colour:	Brown Cardboard Box
Box Qty:	1
Label Size:	100 x 50
Label Colour:	White Label
Label Qty:	2
Outer Box Dimensions (If A	Applicable)
Height (mm):	11 7
Width (mm):	
Depth (mm):	
Gross Weight (kg):	
Barcode:	5056211812951
Product Details	
Country of Origin:	United Kingdom
Fitting Instruction:	No
CE & UKCA:	N/A
FSC Certified Materials:	Yes
Colour:	Anthracite Woodgrain
Construction Method:	Cam & Wood Dowel
Construction Type:	Rigid
Cabinet Finish:	MFC Textured Woodgrain
Fascia Finish:	MFC Textured Woodgrain
Cabinet Thickness (mm):	18
Fascia Thickness (mm):	18
Drawer Included:	Yes
Drawer Type:	80mm High Metal Softclose
No of Shelves:	0
Hinge Type:	Not Applicable
Hinge Included:	Not Applicable
Adjustable Legs:	No, Not Required
Fixings Included:	Yes
Handle Style:	Modern
Waste Shroud:	Yes
Handle Included:	Yes, Supplied
Handle Type:	Wrapover

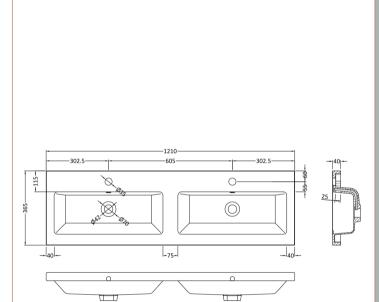
TECHNICAL DATA SHEET

ROXOR

Sales Code: CBM425

Description: Double Ceramic Basin 1208X358

-	



Product Dime			
Height (mm):	360		
Width (mm):	1205		
Depth (mm):	140		
Nett Weight (kg)			
Packaging Di			
Height (mm):	205		
Width (mm):	1270		
Depth (mm):	470		
Gross Weight (kg			
Packaging Da	ta		
Box Colour:	Brown Cardboard Box - Printed		
Box Qty:	1		
Label Size:	100 x 50		
Label Colour:	White Label		
Label Qty:	2		
Outer Box Di	mensions (If Applicable)		
Height (mm):			
Width (mm):			
Depth (mm):			
Gross Weight (kg	g):		
Barcode:	5056211875840		
Product Detai	ils		
Country of Origi	n: China		
Fitting Instructio	n: No		
Certification: CI	E & UKCA: No WRAS: N/A WRAS No: N/A		
Product Material	: Vitreous China		
Fixing Supplied:	No		
r ning supplied.			
Pans/Bidets:	Trap Style: Not Applicable Includes Seat: Not Applicable		
Seats:	Seat Type: Not Applicable Material: Not Applicable		
	Function: Not Applicable Hinge Type: Not Applicable		
	Hinge Material: Not Applicable		
Cisterns:	Operating Type: Not Applicable Fittings: Not Applicable		
	Lever Type: Not Applicable		
Basins:	Tap Hole: Two Tapholes Chain Stay Hole: No		
	Template: Not Required Waste Type Req: Slotted		
	Overflow Inc: Yes Overflow Cover: Yes		
	Overnow ne. res Overnow Cover: res		