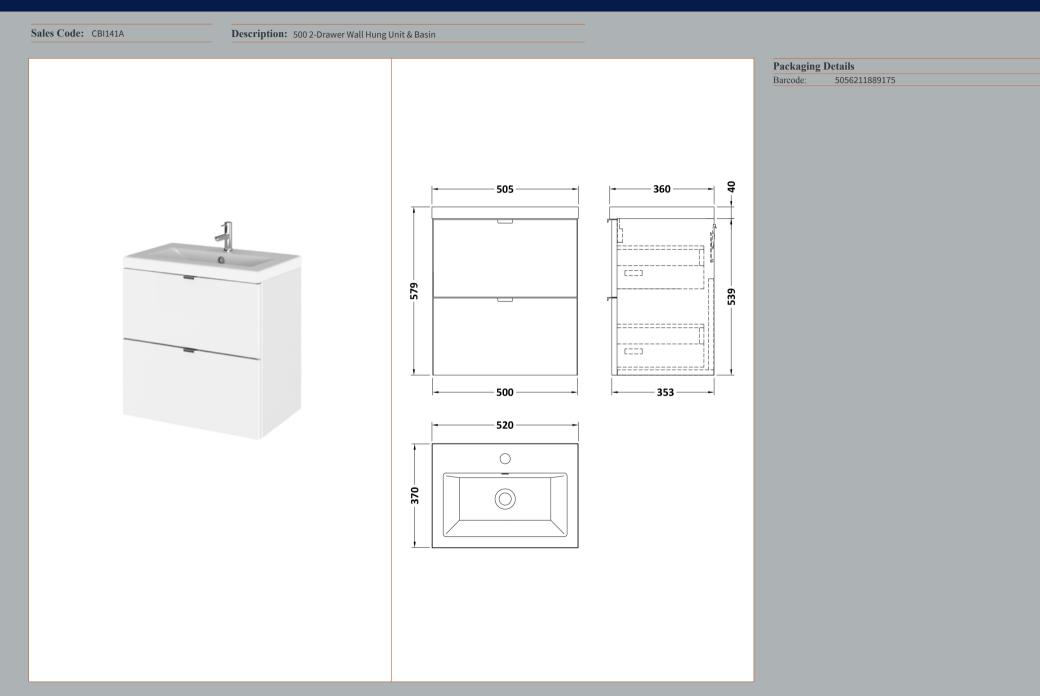
TECHNICAL DATA SHEET





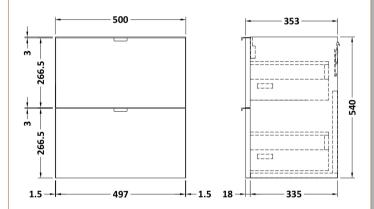
TECHNICAL DATA SHEET

ROXOR

Sales Code: OFF136

Description: 500 2-Drawer Wall Hung Unit (355mm)





Product Dimensions	
Height (mm):	540
Width (mm):	500
Depth (mm):	353
Nett Weight (kg):	18.5
Packaging Dimensions	
Height (mm):	560
Width (mm):	520
Depth (mm):	375
Gross Weight (kg):	19
Packaging Data	
Box Colour:	Brown Cardboard Box
Box Qty:	1
Label Size:	X
Label Colour:	White Label
Label Oty:	0
Outer Box Dimensions (If	
Height (mm):	(ppneusie)
Width (mm):	
Depth (mm):	
Gross Weight (kg):	
Barcode:	5056211848851
Product Details	5050211040051
	China
Country of Origin:	China
Fitting Instruction: CE & UKCA:	No
FSC Certified Materials:	N/A
Colour:	Yes Class White
	Gloss White
Construction Method:	Cam & Wood Dowel
Construction Type:	Rigid
Cabinet Finish: Fascia Finish:	MFC Painted Gloss MFC Painted Gloss
Cabinet Thickness (mm):	16 18
Fascia Thickness (mm):	18 Yes
Drawer Included:	
Drawer Type:	80mm High Metal Softclose
No of Shelves:	-
Hinge Type:	Not Applicable
Hinge Included:	Not Applicable
Adjustable Legs:	No, Not Required
Fixings Included:	Yes
Handle Style:	Modern
Waste Shroud:	Yes
Handle Included:	Yes, Supplied
Handle Type:	Wrapover

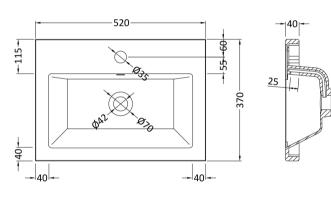
TECHNICAL DATA SHEET

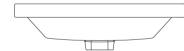
ROXOR

Sales Code: CBM312

Description: Ceramic Rear Tap Basin 505X360







Product Dime	nsions
Height (mm):	150
Width (mm):	505
Depth (mm):	360
Nett Weight (kg):	9
Packaging Din	nensions
Height (mm):	555
Width (mm):	420
Depth (mm):	200
Gross Weight (kg	i): 9
Packaging Dat	ta
Box Colour:	Brown Cardboard Box - Printed
Box Qty:	1
Label Size:	100 x 50
Label Colour:	White Label
Label Qty:	2
Outer Box Din	nensions (If Applicable)
Height (mm):	
Width (mm):	
Depth (mm):	
Gross Weight (kg	i):
Barcode:	5056211875819
Product Detail	ls
Country of Origin	n: China
Fitting Instruction	
Certification: CE	
Product Material:	Vitreous China
Fixing Supplied:	No
Pans/Bidets:	Trap Style: Not Applicable Includes Seat: Not Applicable
~ .	
Seats:	Seat Type: Not Applicable Material: Not Applicable
	Function: Not Applicable Hinge Type: Not Applicable
	Hinge Material: Not Applicable
Cisterns:	Operating Type: Not Applicable Fittings: Not Applicable
	Lever Type: Not Applicable
Basins:	Tap Hole: One Taphole Chain Stay Hole: No
	Template: Not Required Waste Type Req: Slotted
	Overflow Inc: Yes Overflow Cover: Yes