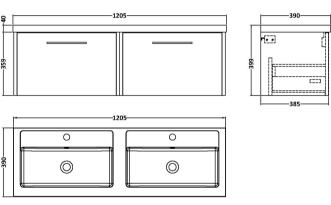
## TECHNICAL DATA SHEET

## ROXOR

Sales Code: JNU2322C Description: 1200 Wh 2-Drawer Vanity & Double Basin



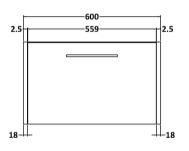


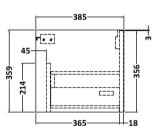
## **Packaging Details**

Barcode: 5056462673417

Sales Code: NPF2322 Description: 600 W/H 1-Drawer Unit (385 Deep)








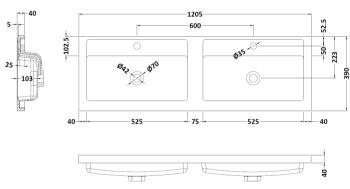
Handle Type:

| <b>Product Dimensions</b> |                                |  |
|---------------------------|--------------------------------|--|
| Height (mm):              | 359                            |  |
| Width (mm):               | 600                            |  |
| Depth (mm):               | 385                            |  |
| Nett Weight (kg):         | 13                             |  |
| Packaging Dimensions      |                                |  |
| Height (mm):              | 380                            |  |
| Width (mm):               | 620                            |  |
| Depth (mm):               | 405                            |  |
| Gross Weight (kg):        | 13.5                           |  |
| Packaging Data            |                                |  |
| Box Colour:               | Brown Cardboard Box            |  |
| Box Qty:                  | 1                              |  |
| Label Size:               | 50 x 100                       |  |
| Label Colour:             | White Label                    |  |
| Label Qty:                | 2                              |  |
| Outer Box Dimensions (If  | Applicable)                    |  |
| Height (mm):              | **                             |  |
| Width (mm):               |                                |  |
| Depth (mm):               |                                |  |
| Gross Weight (kg):        |                                |  |
| Barcode:                  | 5056462657158                  |  |
| Product Details           |                                |  |
| Country of Origin:        | United Kingdom                 |  |
| Fitting Instruction:      | No                             |  |
| CE & UKCA:                |                                |  |
| FSC Certified Materials:  | Yes                            |  |
| Colour:                   | Monument Grey                  |  |
| Construction Method:      | Cam & Wood Dowel               |  |
| Construction Type:        | Rigid                          |  |
| Cabinet Finish:           | MFC Smooth Matt                |  |
| Fascia Finish:            | MFC Smooth Matt                |  |
| Cabinet Thickness (mm):   | 18                             |  |
| Fascia Thickness (mm):    | 18                             |  |
| Drawer Included:          | Yes                            |  |
| Drawer Type:              | 80mm High Metal S/C Inc Galler |  |
| No of Shelves:            | 0                              |  |
| Hinge Type:               | Not Applicable                 |  |
| Hinge Included:           | No                             |  |
| Adjustable Legs:          | No, Not Required               |  |
| Fixings Included:         | Yes                            |  |
| Handle Style:             | Modern                         |  |
| Waste Shroud:             | Yes                            |  |
| Handle Included:          | Yes, Supplied                  |  |
| Handla Tymai              | D Chann                        |  |

D-Shape

Sales Code: PMB424 Description: Double Polymarble Basin 1205 X 390





| <b>Product Dime</b>                      |   |                               |  |
|--|---|-------------------------------|--|
| Height (mm):                             | 390   |                               |  |
| Width (mm):                              | 1205  |                               |  |
| Depth (mm):                              | 157   |                               |  |
| Nett Weight (kg)                         |   |                               |  |
| <b>Packaging Dir</b>                     | nensions  |                               |  |
| Height (mm):                             | 100   |                               |  |
| Width (mm):                              | 1205  |                               |  |
| Depth (mm):                              | 400   |                               |  |
| Gross Weight (kg                         | g): 18.12   |                               |  |
| <b>Packaging Dat</b>                     | ta  |                               |  |
| Box Colour:                              | Brown (   | Cardboard Box - Printed       |  |
| Box Qty:                                 | 1   |                               |  |
| Label Size:                              | 100 X   | 50                            |  |
| Label Colour:                            | White L   | abel                          |  |
| Label Qty:                               | 2   |                               |  |
| <b>Outer Box Dir</b>                     | nensions (If Applicable)                                |                               |  |
| Height (mm):                             |   |                               |  |
| Width (mm):                              |   |                               |  |
| Depth (mm):                              |   |                               |  |
| Gross Weight (kg                         | g):   |                               |  |
| Barcode: 50.                             |   | 1815136                       |  |
| <b>Product Detai</b>                     | ls  |                               |  |
| Country of Origin                        | n: China  |                               |  |
| Fitting Instruction                      | n: No   |                               |  |
| Certification: CE                        | E & UKCA: No WRAS:                                      | N/A WRAS No: N/A              |  |
| Product Material:                        | Polyma  | rble                          |  |
| Fixing Supplied:                         | No  |                               |  |
|  |   |                               |  |
| Pans/Bidets:                             | Trap Style: Not Applicable                              | Includes Seat: Not Applicable |  |
| Seats:                                   | Seat Type: Not Applicable                               | Material: Not Applicable      |  |
| - Scatts.                                | Function: Not Applicable Hinge Type: Not Applicable     |                               |  |
| Hinge Material: Not Applicable           |   |                               |  |
|  | Timge material. Not Applied                             |                               |  |
| Cisterns:                                | Operating Type: Not Applicable Fittings: Not Applicable |                               |  |
| Lever Type: Not Applicable Fittings: Not |   |                               |  |
|  | Level Type. Not Applicable                              | <del>-</del>                  |  |
| Basins:                                  | Tap Hole: Two Tapholes                                  | Chain Stay Hole: No           |  |
|  | Template: Not Required                                  | Waste Type Req: Slotted       |  |
|  | Overflow Inc: Yes                                       | Overflow Cover: Yes           |  |
|  | Inner Bowl Depth (mm): 103 mm                           |                               |  |
|  | miler Bowr Depuir (milli). 10                           | 5 111111                      |  |