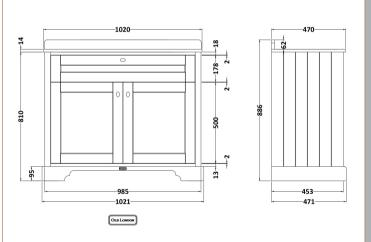
TECHNICAL DATA SHEET

ROXOR

Sales Code: LOF876 Description: 1000 2-Door Unit & Marble Top 1Th



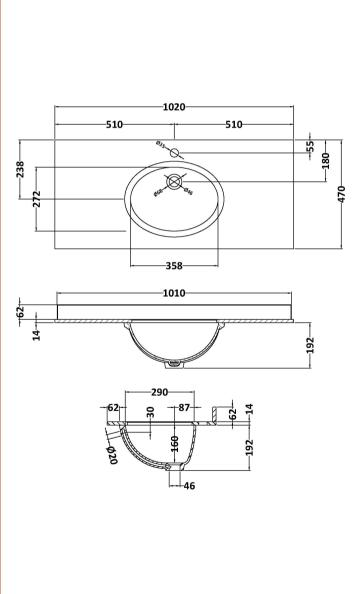


Packaging Details

Barcode: 5056462646862

Sales Code: LOM245 Description: 1000 Rectangle Marble Top/Basin 1Th

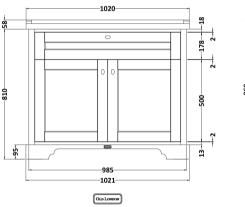





Product Dimer	nsions
Height (mm):	268
Width (mm):	1020
Depth (mm):	470
Nett Weight (kg):	
Packaging Din	
Height (mm):	250
Width (mm):	1100
Depth (mm):	580
Gross Weight (kg	
Packaging Dat	
Box Colour:	White Cardboard Box
Box Qty:	1
Label Size:	100 x 50
Label Colour:	White Label
Label Qty:	2
Outer Box Din	nensions (If Applicable)
Height (mm):	
Width (mm):	
Depth (mm):	
Gross Weight (kg	r):
Barcode:	5056211825739
Product Detail	ls
Country of Origin	n: China
Fitting Instruction	n: No
Certification: CE	% UKCA: N/A WRAS: N/A WRAS No: N/A
Product Material:	Vitreous China, Natural Marble
Fixing Supplied:	No
Pans/Bidets:	Trap Style: Not Applicable Includes Seat: Not Applicable
Seats:	Seat Type: Not Applicable Material: Not Applicable
	Function: Not Applicable Hinge Type: Not Applicable
	Hinge Material: Not Applicable
Cisterns:	Operating Type: Not Applicable Fittings: Not Applicable
	Lever Type: Not Applicable
Basins:	Tap Hole: One Taphole Chain Stay Hole: No
	Template: Not Applicable Waste Type Reg: Slotted
	Overflow Inc: Yes Overflow Cover: Yes
	Inner Bowl Depth (mm): 160mm
	milet Down Depait (min). 100111111

Sales Code: LON807 **Description:** 1000 2-Door Basin Unit







Product Dimensions	
Height (mm):	810
Width (mm):	1021
Depth (mm):	471
Nett Weight (kg):	42.5
Packaging Dimensions	
Height (mm):	850
Width (mm):	1055
Depth (mm):	510
Gross Weight (kg):	43.5
Packaging Data	
Box Colour:	Brown Cardboard Box
Box Qty:	1
Label Size:	150 x 100
Label Colour:	White Label
Label Qty:	2
Outer Box Dimensions (If A	Applicable)
Height (mm):	
Width (mm):	
Depth (mm):	
Gross Weight (kg):	
Barcode:	5056462622712
Product Details	
Country of Origin:	United Kingdom
Fitting Instruction:	No
CE & UKCA:	
FSC Certified Materials:	Yes
Colour:	Hunter Green
Construction Method:	Cam & Wood Dowel
Construction Type:	Rigid
Cabinet Finish:	Mdf Vinyl Smooth Matt
Fascia Finish:	Mdf Vinyl Smooth Matt
Cabinet Thickness (mm):	18
Fascia Thickness (mm):	18
Drawer Included:	No
Drawer Type:	Not Applicable
No of Shelves:	1
Hinge Type:	95 Degree Inset Clip-On S/C
Hinge Included:	Yes
Adjustable Legs:	Not Applicable
Fixings Included:	Not Required
Handle Style:	Traditional
Waste Shroud:	No
Handle Included:	Yes
Handle Type:	Knob