
TECHNICAL DATA SHEET

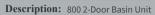




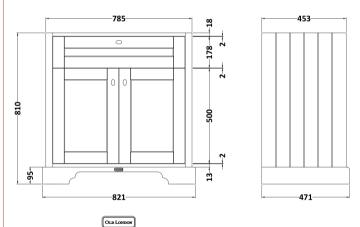
TECHNICAL DATA SHEET

ROXOR

Sales Code: LON305







Product Dimensions	
Height (mm):	810
Width (mm):	821
Depth (mm):	471
Nett Weight (kg):	35.5
Packaging Dimensions	
Height (mm):	851
Width (mm):	854
Depth (mm):	511
Gross Weight (kg):	36
Packaging Data	
Box Colour:	Brown Cardboard Box
Box Qty:	1
Label Size:	150 x 100
Label Colour:	White Label
Label Qty:	2
Outer Box Dimensions (If	Applicable)
Height (mm):	
Width (mm):	
Depth (mm):	
Gross Weight (kg):	
Barcode:	5056211818038
Product Details	
Country of Origin:	Ireland
Fitting Instruction:	No
CE & UKCA:	
FSC Certified Materials:	Yes
Colour:	Twilight Blue
Construction Method:	Cam & Wood Dowel
Construction Type:	Rigid
Cabinet Finish:	Mdf Vinyl Smooth Matt
Fascia Finish:	Mdf Vinyl Smooth Matt
Cabinet Thickness (mm):	18
Fascia Thickness (mm):	18
Drawer Included:	No
Drawer Type:	Not Applicable
No of Shelves:	1
Hinge Type:	95 Degree Inset Clip-On S/C
Hinge Included:	Yes
Adjustable Legs:	Not Applicable
Fixings Included:	Not Required
Handle Style:	Traditional
Waste Shroud:	No
Handle Included:	Yes
Handle Type:	Knob

TECHNICAL DATA SHEET

ROXOR

Sales Code: CBM535

Description: 800 Classique Basin 3Th



-810--830--100-|-100-|--315--5 -110ò o -10--189-Ø -459-- 078-Ø45 () -134--0/t -30 n. - 75 2 ŝ Ð 0 0 ······· 461

Product Dime	nsions	
Height (mm):	67	
Width (mm):	830	
Depth (mm):	470	
Nett Weight (kg)	21.5	
Packaging Dir	nensions	
Height (mm):	490	
Width (mm):	850	
Depth (mm):	220	
Gross Weight (kg	;): 21.5	
Packaging Da	ta	
Box Colour:	Brown Cardboard Box - Printed	
Box Qty:	1	
Label Size:	100 x 50	
Label Colour:	White Label	
Label Qty:	2	
Outer Box Dir	nensions (If Applicable)	
Height (mm):		
Width (mm):		
Depth (mm):		
Gross Weight (kg	;):	
Barcode:	5056462643687	
Product Detai	ls	
Country of Origin	n: Utd.Arab.Emir.	
Fitting Instruction	1: No	
Certification: CE	C & UKCA: No WRAS: N/A WRAS No: N/A	
Product Material	Fireclay	
Fixing Supplied:	No	
Pans/Bidets:	Trap Style: N/A Includes Seat: Not Applicable	
Seats:	Seat Type: N/A Material: Not Applicable	
	Function: Not Applicable Hinge Type: Not Applicable	
	Hinge Material: Not Applicable	
Cisterns:	Operating Type: Not Applicable Fittings: Not Applicable	
Cistellis.	Lever Type: Not Applicable	
Basins:	Tap Hole: Three Tapholes Chain Stay Hole: No	
	Template: Not Required Waste Type Req: Slotted	
	Overflow Inc: Yes Overflow Cover: Yes	
	Inner Bowl Depth (mm): 134mm	