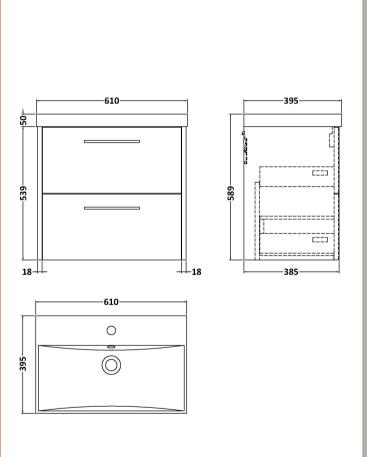
TECHNICAL DATA SHEET

ROXOR

Sales Code: JNU2324D Description: 600 Wh 2-Drawer Vanity & Basin 3






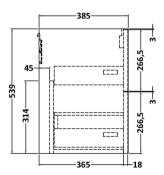
Packaging Details

Barcode: 5056462672304

Sales Code: NPF2324 Description: 600 W/H 2-Drawer Unit (385 Deep)







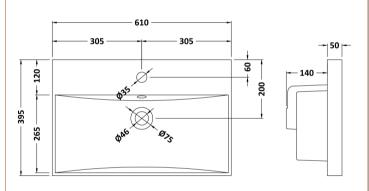
Handle Type:

Product Dimensions	
Height (mm):	539
Width (mm):	600
Depth (mm):	385
Nett Weight (kg):	22.5
Packaging Dimensions	
Height (mm):	560
Width (mm):	620
Depth (mm):	405
Gross Weight (kg):	23
Packaging Data	
Box Colour:	Brown Cardboard Box
Box Qty:	1
Label Size:	50 x 100
Label Colour:	White Label
Label Qty:	2
Outer Box Dimensions (If	Applicable)
Height (mm):	
Width (mm):	
Depth (mm):	
Gross Weight (kg):	
Barcode:	5056462657257
Product Details	
Country of Origin:	United Kingdom
Fitting Instruction:	No
CE Certification:	
FSC Certified Materials:	Yes
Colour:	Monument Grey
Construction Method:	Cam & Wood Dowel
Construction Type:	Rigid
Cabinet Finish:	MFC Smooth Matt
Fascia Finish:	MFC Smooth Matt
Cabinet Thickness (mm):	18
Fascia Thickness (mm):	18
Drawer Included:	Yes
Drawer Type:	80mm High Metal S/C Inc Galler
No of Shelves:	0
Hinge Type:	Not Applicable
Hinge Included:	No
Adjustable Legs:	No, Not Required
Fixings Included:	Yes
Handle Style:	Modern
Waste Shroud:	Yes
Handle Included:	Yes, Supplied

D-Shape

Sales Code: NVM033 Description: 600 Thin Edged Basin 1Th





Product Dime	ensions		
Height (mm):		0	
Width (mm):	61	0	
Depth (mm):	39	5	
Nett Weight (kg):			
Packaging Di			
Height (mm):	19	0	
Width (mm):	63		
Depth (mm):		415	
Gross Weight (kg):		11.5	
Packaging Da	ta		
Box Colour:	Br	own Cardboard Box - Printed	
Box Qty:		1	
Label Size:		100 x 50	
Label Colour:		White Label	
Label Qty:		2	
Outer Box Di	mensions (If Applica	ible)	
Height (mm):			
Width (mm):			
Depth (mm):			
Gross Weight (k	g):		
Barcode: 5056211853428		56211853428	
Product Detail	ils		
Country of Origin:		ina	
Fitting Instruction:)	
Certification:	CE: No W	RAS: N/A WRAS No: N/A	
Product Material	l: Vit	reous China	
Fixing Supplied:	No)	
Pans/Bidets:	Trap Style: Not Appli	cable Includes Seat: Not Applicable	
Seats:	Seat Type: Not Applie	cable Material: Not Applicable	
	Function: Not Applie		
	Hinge Material: Not A		
Cisterns:	Operating Type: Not	Applicable Fittings: Not Applicable	
Cisterns.	Lever Type: Not App		
	Level Type. NOTApp	icable	
Basins:	Tap Hole: One Tapho	le Chain Stay Hole: No	
	Template: Not Requir	ed Waste Type Req: Slotted	
	Overflow Inc: Yes	Overflow Cover: Yes	
	Inner Bowl Depth (mm): 125mm		