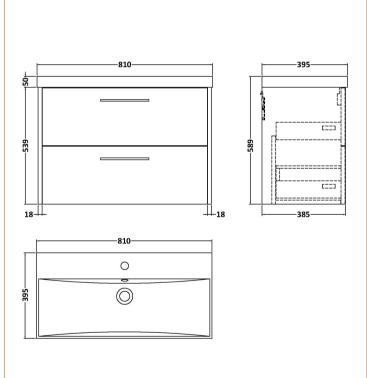
## TECHNICAL DATA SHEET

## ROXOR

Sales Code: JNU2326D Description: 800 Wh 2-Drawer Vanity & Basin 3



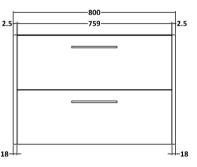


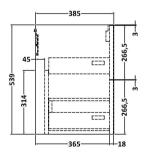
## **Packaging Details**

Barcode: 5056462673004

Sales Code: NPF2326 Description: 800 W/H 2-Drawer Unit (385 Deep)







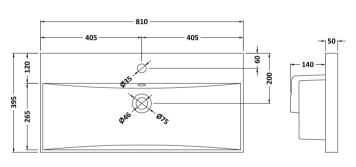
Handle Type:

<b>Product Dimensions</b>	
Height (mm):	539
Width (mm):	800
Depth (mm):	385
Nett Weight (kg):	24.5
Packaging Dimensions	
Height (mm):	560
Width (mm):	820
Depth (mm):	405
Gross Weight (kg):	25
Packaging Data	
Box Colour:	Brown Cardboard Box
Box Qty:	1
Label Size:	50 x 100
Label Colour:	White Label
Label Qty:	2
Outer Box Dimensions (If	Applicable)
Height (mm):	**
Width (mm):	
Depth (mm):	
Gross Weight (kg):	
Barcode:	5056462657301
Product Details	
Country of Origin:	United Kingdom
Fitting Instruction:	No
CE Certification:	
FSC Certified Materials:	Yes
Colour:	Monument Grey
Construction Method:	Cam & Wood Dowel
Construction Type:	Rigid
Cabinet Finish:	MFC Smooth Matt
Fascia Finish:	MFC Smooth Matt
Cabinet Thickness (mm):	18
Fascia Thickness (mm):	18
Drawer Included:	Yes
Drawer Type:	80mm High Metal S/C Inc Galler
No of Shelves:	0
Hinge Type:	Not Applicable
Hinge Included:	No
Adjustable Legs:	No, Not Required
Fixings Included:	Yes
Handle Style:	Modern
Waste Shroud:	Yes
Handle Included:	Yes, Supplied

D-Shape

Sales Code: NVM035 Description: 800 Thin Edged Basin 1Th





Product Dimer	sions	
Height (mm):	170	
Width (mm):	810	
Depth (mm):	395	
Nett Weight (kg):	14.5	
Packaging Din	nensions	
Height (mm):	190	
Width (mm):	830	
Depth (mm):	415	
Gross Weight (kg	): 15	
Packaging Dat	a	
Box Colour:	Brown Cardboard Box	
Box Qty:	1	
Label Size:	100 x 50	
Label Colour:	White Label	
Label Qty:	2	
Outer Box Din	nensions (If Applicable)	
Height (mm):		
Width (mm):		
Depth (mm):		
Gross Weight (kg		
Barcode:	5056211853435	
Product Detail	S	
Country of Origin		
Fitting Instruction		
Certification:	CE: No WRAS: N/A WRAS No: N/A	
Product Material:	Vitreous China	
Fixing Supplied:	No	
Pans/Bidets:	Trap Style: Not Applicable Includes Seat: Not Applicable	
Seats:	Seat Type: Not Applicable Material: Not Applicable	
- Scatts.	Function: Not Included Hinge Type: Not Relevant	
	Hinge Material: Not Applicable	
C' .	O C T Not Applicable Fig. 1	
Cisterns:	Operating Type: Not Applicable Fittings: None Included	
	Lever Type: Not Applicable	
Basins:	Tap Hole: One Taphole Chain Stay Hole: No	
	Template: Not Required Waste Type Req: Slotted	
	Overflow Inc: Not Applicable Overflow Cover: Yes	
	Inner Bowl Depth (mm): 125mm	