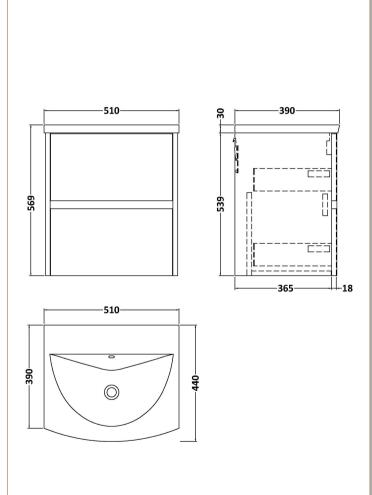
TECHNICAL DATA SHEET

ROXOR

Sales Code: HAV2602G Description: 500 W/H 2-Drawer Unit & Basin 4



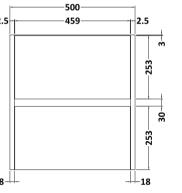


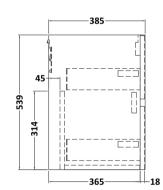
Packaging Details

Barcode: 5056462650722

Sales Code: NPH2622 Description: 500 W/H 2-Drawer Unit (385 Deep)







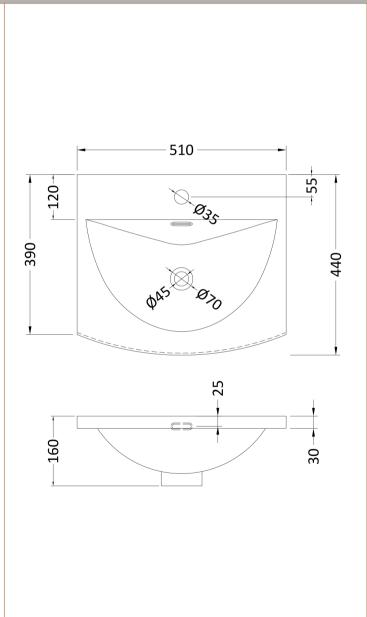
Handle Type:

Product Dimensions		
Height (mm):	539	
Width (mm):	500	
Depth (mm):	385	
Nett Weight (kg):	18.5	
Packaging Dimensions		
Height (mm):	560	
Width (mm):	520	
Depth (mm):	405	
Gross Weight (kg):	19	
Packaging Data		
Box Colour:	Brown Cardboard Box	
Box Qty:	1	
Label Size:	100 x 50	
Label Colour:	White Label	
Label Qty:	2	
Outer Box Dimensions (If	Applicable)	
Height (mm):		
Width (mm):		
Depth (mm):		
Gross Weight (kg):		
Barcode:	5056462696355	
Product Details		
Country of Origin:	United Kingdom	
Fitting Instruction:	No	
CE Certification:	N/A	
FSC Certified Materials:	Yes	
Colour:	Metallic Slate	
Construction Method:	Cam & Wood Dowel	
Construction Type:	Rigid	
Cabinet Finish:	MFC Textured Matt	
Fascia Finish:	MFC Textured Matt	
Cabinet Thickness (mm):	18	
Fascia Thickness (mm):	18	
Drawer Included:	Yes	
Drawer Type:	80mm High Metal S/C Inc Galler	
No of Shelves:	0	
Hinge Type:	Not Applicable	
Hinge Included:	No	
Adjustable Legs:	No	
Fixings Included:	Yes	
Handle Style:	Not Applicable	
Waste Shroud:	Yes	
Handle Included:	No, Not Required	

Handless

Sales Code: NVM042 Description: 500 Curved Basin 1Th





Product Dime	nsions		
Height (mm):		160	
Width (mm):		510	
Depth (mm):		440	
Nett Weight (kg):		9	
Packaging Din	nensions		
Height (mm):		190	
Width (mm):		530	
Depth (mm):		415	
Gross Weight (kg	:):	9.5	
Packaging Dat	a		
Box Colour:		Brown Ca	rdboard Box - Printed
Box Qty:		1	
Label Size:		100 x 5	0
Label Colour:		White Lab	pel
Label Qty:		2	
Outer Box Din	nensions (If App	icable)	
Height (mm):			
Width (mm):			
Depth (mm):			
Gross Weight (kg	:):		
Barcode:		50564626	20985
Product Detail	ls		
Country of Origin	1:	China	
Fitting Instruction	1:	No	
Certification:	CE: No	WRAS: N	/A WRAS No: N/A
Product Material:		Vitreous C	China
Fixing Supplied:		No	
Pans/Bidets:	Trap Style: Not Ap	plicable	Includes Seat: Not Applicable
			.,,
Seats:	Seat Type: Not Ap	plicable	Material: Not Applicable
	Function: Not Ap		Hinge Type: Not Applicable
	Hinge Material: Not Applicable		
Cisterns:	Operating Type: N	ot Applical	ble Fittings: Not Applicable
C15tC1115.	Lever Type: Not Applicable		Trange Hot Applicable
	Level Type. Not A	ppticable	
D :	T 11 0 -		a
Basins:	Tap Hole: One Tap		Chain Stay Hole: No
	Template: Not Rec	juired	Waste Type Req: Slotted
	Overflow Inc: Yes Inner Bowl Depth (Overflow Cover: Yes