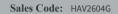
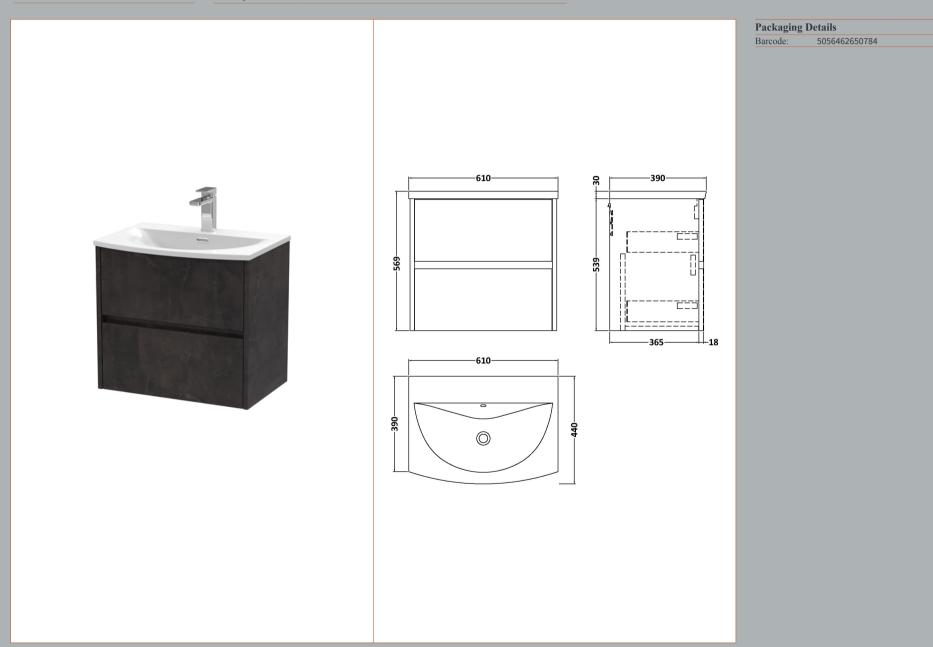
TECHNICAL DATA SHEET





Description: 600 W/H 2-Drawer Unit & Basin 4



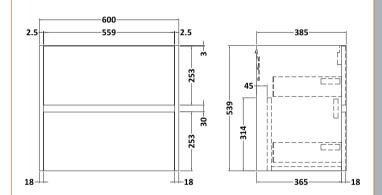
TECHNICAL DATA SHEET

ROXOR

Sales Code: NPH2624

Description: 600 W/H 2-Drawer Unit (385 Deep)





Product Dimensions	
Height (mm):	539
Width (mm):	600
Depth (mm):	385
Nett Weight (kg):	22.5
Packaging Dimensions	
Height (mm):	560
Width (mm):	620
Depth (mm):	405
Gross Weight (kg):	23
Packaging Data	
Box Colour:	Brown Cardboard Box
Box Qty:	1
Label Size:	100 x 50
Label Colour:	White Label
Label Qty:	2
Outer Box Dimensions (If A	
Height (mm):	-FF
Width (mm):	
Depth (mm):	
Gross Weight (kg):	
Barcode:	5056462696454
Product Details	
Country of Origin:	United Kingdom
Fitting Instruction:	No
CE Certification:	N/A
FSC Certified Materials:	Yes
Colour:	Metallic Slate
Construction Method:	Cam & Wood Dowel
Construction Type:	Rigid
Cabinet Finish:	MFC Textured Matt
Fascia Finish:	MFC Textured Matt
Cabinet Thickness (mm):	18
Fascia Thickness (mm):	18
Drawer Included:	Yes
Drawer Type:	80mm High Metal S/C Inc Galler
No of Shelves:	0
Hinge Type:	Not Applicable
Hinge Included:	No
Adjustable Legs:	No
Fixings Included:	Yes
Handle Style:	Not Applicable
Waste Shroud:	Yes
Handle Included:	No, Not Required
Handle Type:	Handless

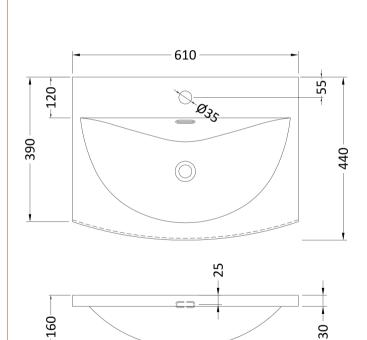
TECHNICAL DATA SHEET

ROXOR

Sales Code: NVM043

Description: 600 Curved Basin 1Th





Product Dime	nsions		
Height (mm):	160		
Width (mm):	610		
Depth (mm):	440		
Nett Weight (kg):	11		
Packaging Din	nensions		
Height (mm):	190		
Width (mm):	630		
Depth (mm):	415		
Gross Weight (kg	i): 11.5		
Packaging Dat	ta		
Box Colour:	Brown Cardboard Box - Printed		
Box Qty:	1		
Label Size:	100 x 50		
Label Colour:	White Label		
Label Qty:	2		
Outer Box Din	nensions (If Applicable)		
Height (mm):			
Width (mm):			
Depth (mm):			
Gross Weight (kg	i):		
Barcode:	5056462620961		
Product Detai	ls		
Country of Origin	n: China		
Fitting Instruction			
Certification:	CE: NO WRAS: N/A WRAS No: N/A		
Product Material:	Vitreous China		
Fixing Supplied:	No		
Pans/Bidets:	Trap Style: Not Applicable Includes Seat: Not Applicable		
Seats:	Seat Type: Not Applicable Material: Not Applicable		
Seats	Function: Not Applicable Hinge Type: Not Applicable		
	Hinge Material: Not Applicable		
	o		
Cisterns:	Operating Type: Not Applicable Fittings: Not Applicable		
Cisterils.	Lever Type: Not Applicable		
	точа турс, мострикаре		
Basins:	Tap Hole: One Taphole Chain Stay Hole: No		
	Template: Not Required Waste Type Req: Slotted		
	Overflow Inc: Yes Overflow Cover: Yes		
	Inner Bowl Depth (mm): 125mm		