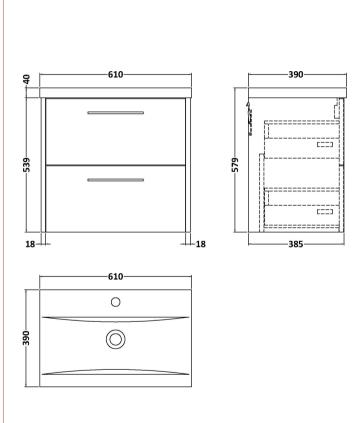
## TECHNICAL DATA SHEET

## ROXOR

Sales Code: JNU2624A Description: 600 Wh 2-Drawer Vanity & Basin 1



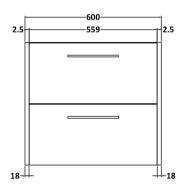


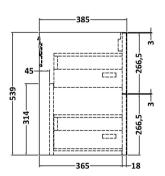
## **Packaging Details**

Barcode: 5056462680125

Sales Code: NPF2624 Description: 600 W/H 2-Drawer Unit (385 Deep)







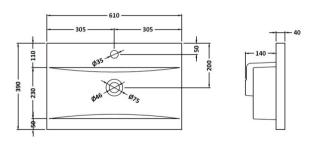
Handle Type:

<b>Product Dimensions</b>	
Height (mm):	539
Width (mm):	600
Depth (mm):	385
Nett Weight (kg):	22.5
Packaging Dimensions	
Height (mm):	560
Width (mm):	620
Depth (mm):	405
Gross Weight (kg):	23
Packaging Data	
Box Colour:	Brown Cardboard Box
Box Qty:	1
Label Size:	50 x 100
Label Colour:	White Label
Label Qty:	2
Outer Box Dimensions (If	Applicable)
Height (mm):	
Width (mm):	
Depth (mm):	
Gross Weight (kg):	
Barcode:	5056462658889
Product Details	
Country of Origin:	United Kingdom
Fitting Instruction:	No
CE Certification:	
FSC Certified Materials:	Yes
Colour:	Metallic Slate
Construction Method:	Cam & Wood Dowel
Construction Type:	Rigid
Cabinet Finish:	MFC Textured Matt
Fascia Finish:	MFC Textured Matt
Cabinet Thickness (mm):	18
Fascia Thickness (mm):	18
Drawer Included:	Yes
Drawer Type:	80mm High Metal S/C Inc Galler
No of Shelves:	0
Hinge Type:	Not Applicable
Hinge Included:	No
Adjustable Legs:	No, Not Required
Fixings Included:	Yes
Handle Style:	Modern
Waste Shroud:	Yes
Handle Included:	Yes, Supplied
	D Chana

D-Shape

Sales Code: NVM013 Description: 600 Mid-Edged Basin 1 Th





Product Dime	nsions
Height (mm):	180
Width (mm):	610
Depth (mm):	390
Nett Weight (kg):	: 11
Packaging Din	nensions
Height (mm):	200
Width (mm):	410
Depth (mm):	630
Gross Weight (kg	11
Packaging Dat	a
Box Colour:	Brown Cardboard Box - Printed
Box Qty:	1
Label Size:	100 x 50
Label Colour:	White Label
Label Qty:	2
Outer Box Din	nensions (If Applicable)
Height (mm):	
Width (mm):	
Depth (mm):	
Gross Weight (kg	t):
Barcode:	5055369043415
Product Detail	ls
Country of Origin	n: China
Fitting Instruction	n: No
Certification:	CE: No WRAS: N/A WRAS No: N/A
Product Material:	Vitreous China
Fixing Supplied:	No
Pans/Bidets:	Trap Style: Not Applicable Includes Seat: Not Applicable
Seats:	Seat Type: Not Applicable Material: Not Applicable
Seats:	Seat Type: Not Applicable Material: Not Applicable Function: Not Applicable Hinge Type: Not Applicable
	Hinge Material: Not Applicable  Hinge Material: Not Applicable
	Tringe Material. Not Applicable
Cisterns:	Operating Type: Not Applicable Fittings: Not Applicable
	Lever Type: Not Applicable
Basins:	Tap Hole: One Taphole Chain Stay Hole: No
	Template: Not Required Waste Type Req: Slotted
	Overflow Inc: Yes Overflow Cover: Yes
	Inner Bowl Depth (mm): 125mm