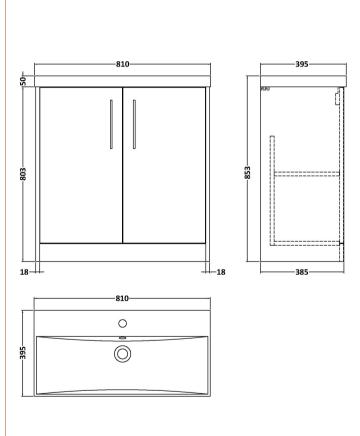
## TECHNICAL DATA SHEET

## ROXOR

Sales Code: JNU2605D Description: 800 Fs 2-Door Vanity & Basin 3



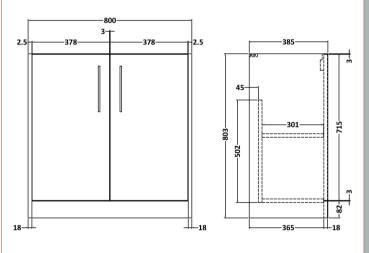


## **Packaging Details**

Barcode: 5056462682754

Sales Code: NPF2605 Description: 800 F/S 2-Door Unit (385 Deep)





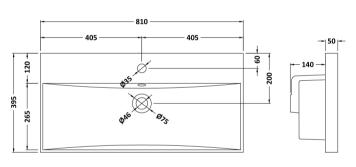
<b>Product Dimensions</b>	
Height (mm):	803
Width (mm):	800
Depth (mm):	385
Nett Weight (kg):	26.5
<b>Packaging Dimensions</b>	
Height (mm):	835
Width (mm):	820
Depth (mm):	395
Gross Weight (kg):	27
Packaging Data	
Box Colour:	Brown Cardboard Box
Box Qty:	1
Label Size:	50 x 100
Label Colour:	White Label
Label Qty:	2
<b>Outer Box Dimensions (If Appl</b>	icable)
Height (mm):	
Width (mm):	
Depth (mm):	
Gross Weight (kg):	
Barcode:	5056462658834
<b>Product Details</b>	
Country of Origin:	United Kingdom
Fitting Instruction:	No
CE Certification:	
FSC Certified Materials:	Yes
Colour:	Metallic Slate
Construction Method:	Cam & Wood Dowel
Construction Type:	Rigid
Cabinet Finish:	MFC Textured Matt
Fascia Finish:	MFC Textured Matt
Cabinet Thickness (mm):	18
Fascia Thickness (mm):	18
Drawer Included:	No
Drawer Type:	Not Applicable
No of Shelves:	1
Hinge Type:	95 Degree Clip-On Soft Close
Hinge Included:	Yes, Supplied
Adjustable Legs:	No, Not Required
Fixings Included:	Yes
Handle Style:	Modern
Waste Shroud:	Not Applicable
Handle Included:	Yes, Supplied

D-Shape

Handle Type:

Sales Code: NVM035 Description: 800 Thin Edged Basin 1Th





Product Dimer	sions
Height (mm):	170
Width (mm):	810
Depth (mm):	395
Nett Weight (kg):	14.5
Packaging Din	nensions
Height (mm):	190
Width (mm):	830
Depth (mm):	415
Gross Weight (kg	): 15
Packaging Dat	a
Box Colour:	Brown Cardboard Box
Box Qty:	1
Label Size:	100 x 50
Label Colour:	White Label
Label Qty:	2
Outer Box Din	nensions (If Applicable)
Height (mm):	
Width (mm):	
Depth (mm):	
Gross Weight (kg	
Barcode:	5056211853435
Product Detail	S
Country of Origin	
Fitting Instruction	
Certification:	CE: No WRAS: N/A WRAS No: N/A
Product Material:	Vitreous China
Fixing Supplied:	No
Pans/Bidets:	Trap Style: Not Applicable Includes Seat: Not Applicable
Seats:	Seat Type: Not Applicable Material: Not Applicable
Scats.	Function: Not Included Hinge Type: Not Relevant
	Hinge Material: Not Applicable
C' .	O C T Not Applicable Fig. 1
Cisterns:	Operating Type: Not Applicable Fittings: None Included
	Lever Type: Not Applicable
Basins:	Tap Hole: One Taphole Chain Stay Hole: No
	Template: Not Required Waste Type Req: Slotted
	Overflow Inc: Not Applicable Overflow Cover: Yes
	Inner Bowl Depth (mm): 125mm