
TECHNICAL DATA SHEET






TECHNICAL DATA SHEET

ROXOR

Sales Code: FLU896

Description: 800 W/H Single Drawer Unit



		1,	
359		356 3-	
1.5—	797	L1.5	365

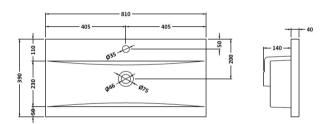
Product Dimensions	
Height (mm):	359
Width (mm):	800
Depth (mm):	383
Nett Weight (kg):	17.5
Packaging Dimensions	
Height (mm):	380
Width (mm):	820
Depth (mm):	405
Gross Weight (kg):	18
Packaging Data	
Box Colour:	Brown Cardboard Box - Printed
Box Qty:	0
Label Size:	0 x 0
Label Colour:	Not Applicable
Label Qty:	0
Outer Box Dimensions (If A	Applicable)
Height (mm):	
Width (mm):	
Depth (mm):	
Gross Weight (kg):	
Barcode:	5056462654775
Product Details	
Country of Origin:	China
Fitting Instruction:	No
CE Certification:	
FSC Certified Materials:	Yes
Colour:	Satin Green
Construction Method:	Cam & Wood Dowel
Construction Type:	Rigid
Cabinet Finish:	MFC Painted Gloss
Fascia Finish:	Mdf Painted Gloss
Cabinet Thickness (mm):	16
Fascia Thickness (mm):	18
Drawer Included:	Yes
Drawer Type:	80mm High Metal S/C Inc Galler
No of Shelves:	0 Not Applicable
Hinge Type:	Not Applicable
Hinge Included:	No Not Dequired
Adjustable Legs:	No, Not Required Yes
Fixings Included:	Modern
Handle Style: Waste Shroud:	Yes
Handle Included:	Yes, Supplied
Handle Type:	D-Shape
runale i ype.	Donape

ROXOR

Sales Code: NVM015

Description: 800 Mid Edged Basin 1 Th





Product Dime	nsions			
Height (mm):	180			
Width (mm):	810			
Depth (mm):	390			
Nett Weight (kg):	15			
Packaging Din	nensions			
Height (mm):	210			
Width (mm):	410			
Depth (mm):	830			
Gross Weight (kg): 15			
Packaging Dat	a			
Box Colour:	Brown Cardboard Box			
Box Qty:	1			
Label Size:	100 x 50			
Label Colour:	White Label			
Label Qty:	2			
Outer Box Din	nensions (If Applicable)			
Height (mm):				
Width (mm):				
Depth (mm):				
Gross Weight (kg):			
Barcode:	5055369043422			
Product Detai	s			
Country of Origin	n: China			
Fitting Instruction	n: No			
Certification:	CE: No WRAS: N/A WRAS No: N/A			
Product Material:	Vitreous China			
Fixing Supplied:	No			
Pans/Bidets:	Trap Style: Not Applicable Includes Seat: Not Applicable			
Seats:	Seat Type: Not Applicable Material: Not Applicable			
	Function: Not Included Hinge Type: Not Relevant			
	Hinge Material: Not Applicable			
Cisterns:	Operating Type: Not Applicable Fittings: None Included			
Cisterns.	Lever Type: Not Applicable			
Basins:	Tap Hole: One Taphole Chain Stay Hole: No			
	Template: Not Required Waste Type Reg: Slotted			
	Overflow Inc: Not Applicable Overflow Cover: Yes			