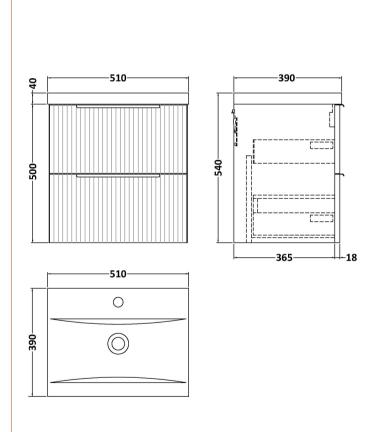
TECHNICAL DATA SHEET

ROXOR

Sales Code: DFF192A Description: 500 W/H 2-Drawer Vanity & Basin 1



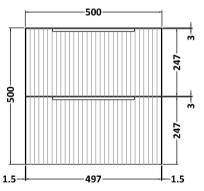


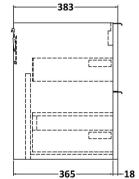
Packaging Details

Barcode: 5056462677361

Sales Code: FLU192 Description: 500 W/H 2-Drawer Unit







Handle Included:

Handle Type:

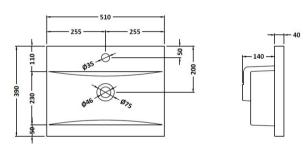
Product Dimensions	
Height (mm):	500
Width (mm):	500
Depth (mm):	383
Nett Weight (kg):	18.5
Packaging Dimensions	
Height (mm):	520
Width (mm):	520
Depth (mm):	405
Gross Weight (kg):	19
Packaging Data	
Box Colour:	Brown Cardboard Box - Printed
Box Qty:	0
Label Size:	0 x 0
Label Colour:	Not Applicable
Label Qty:	0
Outer Box Dimensions (If A	Applicable)
Height (mm):	
Width (mm):	
Depth (mm):	
Gross Weight (kg):	
Barcode:	5056462654584
Product Details	
Country of Origin:	China
Fitting Instruction:	No
CE Certification:	
FSC Certified Materials:	Yes
Colour:	Satin White
Construction Method:	Cam & Wood Dowel
Construction Type:	Rigid
Cabinet Finish:	MFC Painted Gloss
Fascia Finish:	Mdf Painted Gloss
Cabinet Thickness (mm):	16
Fascia Thickness (mm):	18
Drawer Included:	Yes
Drawer Type:	80mm High Metal Softclose
No of Shelves:	0
Hinge Type:	Not Applicable
Hinge Included:	No
Adjustable Legs:	No, Not Required
Fixings Included:	Yes
Handle Style:	Modern
Waste Shroud:	Yes

Yes, Supplied

D-Shape

Sales Code: NVM012 Description: 500 Mid-Edged Basin 1 Th





i i oddet Diiiie	
Height (mm):	180
Width (mm):	510
Depth (mm):	390
Nett Weight (kg)	10.54
Packaging Dir	nensions
Height (mm):	210
Width (mm):	410
Depth (mm):	530
Gross Weight (kg	x): 10.54
Packaging Da	ta
Box Colour:	Brown Cardboard Box - Printed
Box Qty:	1
Label Size:	100 x 50
Label Colour:	White Label
Label Qty:	2
Outer Box Dir	nensions (If Applicable)
Height (mm):	
Width (mm):	
Depth (mm):	
Gross Weight (kg	x):
Barcode:	5055369043446
Product Detai	ls
Country of Origin	n: China
Fitting Instruction	n: No
Certification:	CE: No WRAS: N/A WRAS No: N/A
Product Material	Vitreous China
Fixing Supplied:	No
Pans/Bidets:	Trap Style: Not Applicable Includes Seat: Not Applicable
Seats:	Seat Type: Not Applicable Material: Not Applicable
	Function: Not Applicable Hinge Type: Not Applicable
	Hinge Material: Not Applicable
Cisterns:	Operating Type: Not Applicable Fittings: Not Applicable

Tap Hole: One Taphole

Template: Not Required

Inner Bowl Depth (mm): 125mm

Overflow Inc: Yes

Chain Stay Hole: No

Overflow Cover: Yes

Waste Type Req: Slotted

Basins:

Product Dimensions