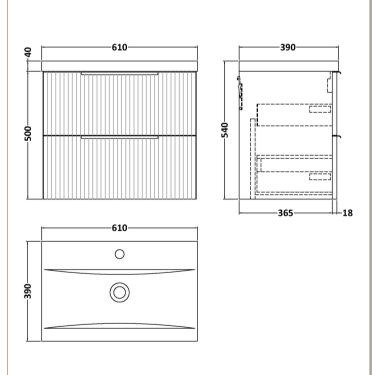
TECHNICAL DATA SHEET

ROXOR

Sales Code: DFF293A Description: 600 W/H 2-Drawer Vanity & Basin 1



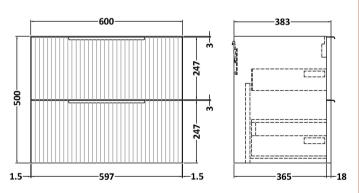


Packaging Details

Barcode: 5056462678085

Sales Code: FLU293 Description: 600 W/H 2-Drawer Unit

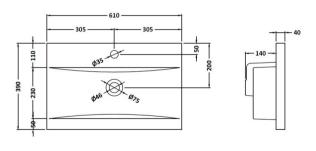




Product Dimensions	
Height (mm):	500
Width (mm):	600
Depth (mm):	383
Nett Weight (kg):	22.5
Packaging Dimensions	
Height (mm):	520
Width (mm):	620
Depth (mm):	405
Gross Weight (kg):	23
Packaging Data	
Box Colour:	Brown Cardboard Box - Printed
Box Oty:	0
Label Size:	0 x 0
Label Colour:	Not Applicable
Label Qty:	0
Outer Box Dimensions (If	Applicable)
Height (mm):	, , , , , , , , , , , , , , , , , , ,
Width (mm):	
Depth (mm):	
Gross Weight (kg):	
Barcode:	5056462654713
Product Details	
Country of Origin:	China
Fitting Instruction:	No
CE Certification:	
FSC Certified Materials:	Yes
Colour:	Satin Grey
Construction Method:	Cam & Wood Dowel
Construction Type:	Rigid
Cabinet Finish:	MFC Painted Gloss
Fascia Finish:	Mdf Painted Gloss
Cabinet Thickness (mm):	16
Fascia Thickness (mm):	18
Drawer Included:	Yes
Drawer Type:	80mm High Metal Softclose
No of Shelves:	0
Hinge Type:	Not Applicable
Hinge Included:	No
Adjustable Legs:	No, Not Required
Fixings Included:	Yes
Handle Style:	Modern
Waste Shroud:	Yes
Handle Included:	Yes, Supplied
Handle Type:	D-Shape

Sales Code: NVM013 Description: 600 Mid-Edged Basin 1 Th





Product Dime	nsions	
Height (mm):	180	
Width (mm):	610	
Depth (mm):	390	
Nett Weight (kg):	: 11	
Packaging Din	nensions	
Height (mm):	200	
Width (mm):	410	
Depth (mm):	630	
Gross Weight (kg	11	
Packaging Dat	a	
Box Colour:	Brown Cardboard Box - Printed	
Box Qty:	1	
Label Size:	100 x 50	
Label Colour:	White Label	
Label Qty:	2	
Outer Box Din	nensions (If Applicable)	
Height (mm):		
Width (mm):		
Depth (mm):		
Gross Weight (kg	t):	
Barcode:	5055369043415	
Product Detail	ls	
Country of Origin	n: China	
Fitting Instruction	n: No	
Certification:	CE: No WRAS: N/A WRAS No: N/A	
Product Material:	Vitreous China	
Fixing Supplied:	No	
Pans/Bidets:	Trap Style: Not Applicable Includes Seat: Not Applicable	
Seats:	Seat Type: Not Applicable Material: Not Applicable	
Seats:	Seat Type: Not Applicable Material: Not Applicable Function: Not Applicable Hinge Type: Not Applicable	
	Hinge Material: Not Applicable Hinge Material: Not Applicable	
	Tringe Material. Not Applicable	
Cisterns:	Operating Type: Not Applicable Fittings: Not Applicable	
	Lever Type: Not Applicable	
Basins:	Tap Hole: One Taphole Chain Stay Hole: No	
	Template: Not Required Waste Type Req: Slotted	
	Overflow Inc: Yes Overflow Cover: Yes	
	Inner Bowl Depth (mm): 125mm	