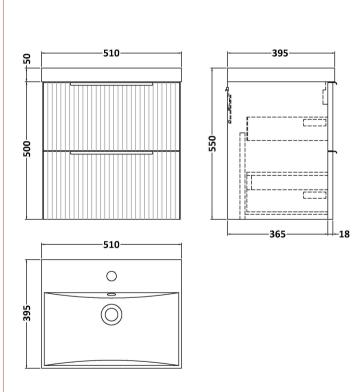
TECHNICAL DATA SHEET

ROXOR

Sales Code: DFF1492D Description: 500 W/H 2-Drawer Vanity & Basin 3



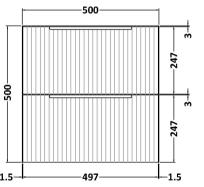


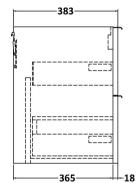
Packaging Details

Barcode: 5056462677477

Sales Code: FLU1492 Description: 500 W/H 2-Drawer Unit







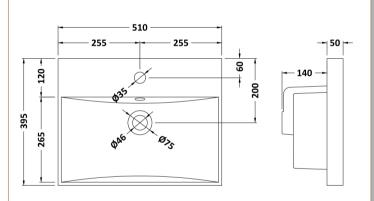
Handle Type:

Product Dimensions	
Height (mm):	500
Width (mm):	500
Depth (mm):	383
Nett Weight (kg):	18.5
Packaging Dimensions	
Height (mm):	520
Width (mm):	520
Depth (mm):	405
Gross Weight (kg):	19
Packaging Data	
Box Colour:	Brown Cardboard Box - Printed
Box Qty:	0
Label Size:	0 x 0
Label Colour:	Not Applicable
Label Qty:	0
Outer Box Dimensions (If A	pplicable)
Height (mm):	
Width (mm):	
Depth (mm):	
Gross Weight (kg):	
Barcode:	5056462661025
Product Details	
Country of Origin:	China
Fitting Instruction:	No
CE Certification:	
FSC Certified Materials:	Yes
Colour:	Satin Anthracite
Construction Method:	Cam & Wood Dowel
Construction Type:	Rigid
Cabinet Finish:	MFC Painted Gloss
Fascia Finish:	Mdf Painted Gloss
Cabinet Thickness (mm):	16
Fascia Thickness (mm):	18
Drawer Included:	Yes
Drawer Type:	80mm High Metal Softclose
No of Shelves:	0
Hinge Type:	Not Applicable
Hinge Included:	No
Adjustable Legs:	No, Not Required
Fixings Included:	Yes
Handle Style:	Modern
Waste Shroud:	Yes
Handle Included:	Yes, Supplied

D-Shape

Sales Code: NVM032 Description: 500 Thin Edged Basin 1Th





Product Dime		
Height (mm):	170	
Width (mm):	510	
Depth (mm):	395	
Nett Weight (kg)		
Packaging Dir		
Height (mm):	190	
Width (mm):	530	
Depth (mm):	415	
Gross Weight (kg		
Packaging Da		
Box Colour:	Brown Cardboard Box - Printed	
Box Qty:	1	
Label Size:	100 x 50	
Label Colour:	White Label	
Label Qty:	2	
Outer Box Dir	mensions (If Applicable)	
Height (mm):		
Width (mm):		
Depth (mm):		
Gross Weight (kg		
Barcode:	5056211853411	
Product Detai	ls	
Country of Origin	n: China	
Fitting Instruction	n: No	
Certification:	CE: No WRAS: N/A WRAS No: N/A	
Product Material	: Vitreous China	
Fixing Supplied:	No	
Pans/Bidets:	Trap Style: Not Applicable Includes Seat: Not Applicable	
Seats:	Seat Type: Not Applicable Material: Not Applicable	
Scats.	Function: Not Applicable Hinge Type: Not Applicable	
	Hinge Material: Not Applicable	
	The state of the s	
G* /	O C T Mathematically P'C Note 19 11	
Cisterns:	Operating Type: Not Applicable Fittings: Not Applicable	
	Lever Type: Not Applicable	
Basins:	Tap Hole: One Taphole Chain Stay Hole: No	
	Template: Not Required Waste Type Req: Slotted	
	Overflow Inc: Yes Overflow Cover: Yes	
	Inner Bowl Depth (mm): 125mm	
	. , ,	