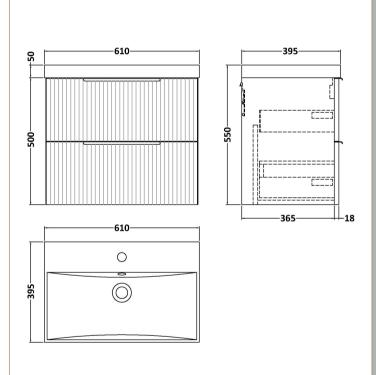
TECHNICAL DATA SHEET

ROXOR

Sales Code: DFF193D Description: 600 W/H 2-Drawer Vanity & Basin 3



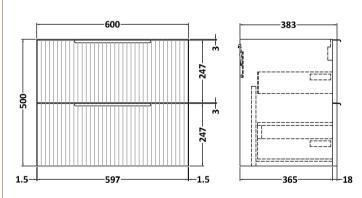


Packaging Details

Barcode: 5056462678030

Sales Code: FLU193 Description: 600 W/H 2-Drawer Unit

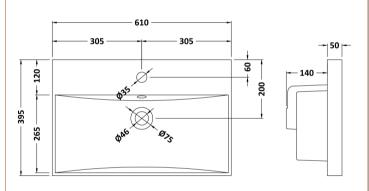




Product Dimensions	
Height (mm):	500
Width (mm):	600
Depth (mm):	383
Nett Weight (kg):	22.5
Packaging Dimensions	
Height (mm):	520
Width (mm):	620
Depth (mm):	405
Gross Weight (kg):	23
Packaging Data	
Box Colour:	Brown Cardboard Box - Printed
Box Qty:	0
Label Size:	0 x 0
Label Colour:	Not Applicable
Label Qty:	0
Outer Box Dimensions (If A	Applicable)
Height (mm):	
Width (mm):	
Depth (mm):	
Gross Weight (kg):	
Barcode:	5056462654706
Product Details	
Country of Origin:	China
Fitting Instruction:	No
CE Certification:	
FSC Certified Materials:	Yes
Colour:	Satin White
Construction Method:	Cam & Wood Dowel
Construction Type:	Rigid
Cabinet Finish:	MFC Painted Gloss
Fascia Finish:	Mdf Painted Gloss
Cabinet Thickness (mm):	16
Fascia Thickness (mm):	18
Drawer Included:	Yes
Drawer Type:	80mm High Metal Softclose
No of Shelves:	0
Hinge Type:	Not Applicable
Hinge Included:	No
Adjustable Legs:	No, Not Required
Fixings Included:	Yes
Handle Style:	Modern
Waste Shroud:	Yes
Handle Included:	Yes, Supplied
Handle Type:	D-Shape

Sales Code: NVM033 Description: 600 Thin Edged Basin 1Th





Product Dime	ensions		
Height (mm):		170	
Width (mm):		510	
Depth (mm):		395	
Nett Weight (kg)):	11	
Packaging Di			
Height (mm):		190	
Width (mm):		630	
Depth (mm):		415	
Gross Weight (k	g):	11.5	
Packaging Da	ta		
Box Colour:		Brown Cardboard Box - Printed	
Box Oty:		1	
Label Size:		100 x 50	
Label Colour:		White Label	
Label Qty:		2	
Outer Box Di	mensions (If Appli	cable)	
Height (mm):	<u> </u>		
Width (mm):			
Depth (mm):			
Gross Weight (k	g):		
Barcode:		5056211853428	
Product Detail	ils		
Country of Origi	n: (China	
Fitting Instruction	n: I	No	
Certification:	CE: No V	VRAS: N/A WRAS No: N/A	
Product Material	: \	/itreous China	
Fixing Supplied:	ı	No	
Pans/Bidets:	Trap Style: Not App	licable Includes Seat: Not Applic	able
Seats:	Seat Type: Not App		
	Function: Not Applicable Hinge Type: Not Applicable		
	Hinge Material: Not	Applicable	
Cisterns:	Operating Type: No	t Applicable Fittings: Not Applicabl	e
	Lever Type: Not Ap	plicable	
Basins:	Tap Hole: One Tapl		
	Template: Not Requ		
	Overflow Inc: Yes	Overflow Cover: Yes	
	Inner Bowl Depth (mm): 125mm		