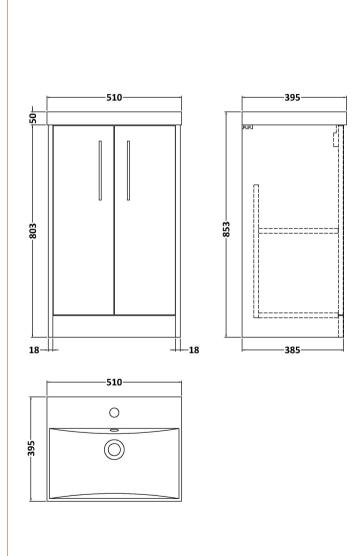
ROXOR

Sales Code: JNU2201D Description: 500 Fs 2-Door Vanity & Basin 3



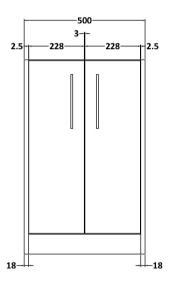


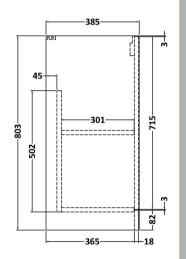
TO 1		T
Pac	zaging	Details
1 ac	Raging	Details

Barcode: 5056462670898

Sales Code: NPF2201 Description: 500 F/S 2-Door Unit (385 Deep)







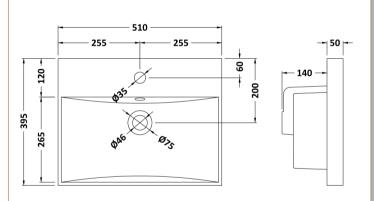
Handle Type:

Product Dimensions	
Height (mm):	803
Width (mm):	500
Depth (mm):	385
Nett Weight (kg):	17.5
Packaging Dimensions	
Height (mm):	835
Width (mm):	520
Depth (mm):	395
Gross Weight (kg):	18
Packaging Data	
Box Colour:	Brown Cardboard Box
Box Qty:	1
Label Size:	50 x 100
Label Colour:	White Label
Label Qty:	2
Outer Box Dimensions (If	Applicable)
Height (mm):	**
Width (mm):	
Depth (mm):	
Gross Weight (kg):	
Barcode:	5056462656892
Product Details	
Country of Origin:	United Kingdom
Fitting Instruction:	No
CE Certification:	
FSC Certified Materials:	Yes
Colour:	Graphite Grey Woodgrain
Construction Method:	Cam & Wood Dowel
Construction Type:	Rigid
Cabinet Finish:	MFC Textured Woodgrain
Fascia Finish:	MFC Textured Woodgrain
Cabinet Thickness (mm):	18
Fascia Thickness (mm):	18
Drawer Included:	No
Drawer Type:	Not Applicable
No of Shelves:	1
Hinge Type:	95 Degree Clip-On Soft Close
Hinge Included:	Yes, Supplied
Adjustable Legs:	No, Not Required
Fixings Included:	Yes
Handle Style:	Modern
Waste Shroud:	Not Applicable
Handle Included:	Yes, Supplied

D-Shape

Sales Code: NVM032 Description: 500 Thin Edged Basin 1Th





Product Dime	
Height (mm):	170
Width (mm):	510
Depth (mm):	395
Nett Weight (kg)	
Packaging Dir	
Height (mm):	190
Width (mm):	530
Depth (mm):	415
Gross Weight (kg	
Packaging Da	
Box Colour:	Brown Cardboard Box - Printed
Box Qty:	1
Label Size:	100 x 50
Label Colour:	White Label
Label Qty:	2
Outer Box Dir	mensions (If Applicable)
Height (mm):	
Width (mm):	
Depth (mm):	
Gross Weight (kg	
Barcode:	5056211853411
Product Detai	ls
Country of Origin	n: China
Fitting Instruction	n: No
Certification:	CE: No WRAS: N/A WRAS No: N/A
Product Material	: Vitreous China
Fixing Supplied:	No
Pans/Bidets:	Trap Style: Not Applicable Includes Seat: Not Applicable
Seats:	Seat Type: Not Applicable Material: Not Applicable
Scats.	Function: Not Applicable Hinge Type: Not Applicable
	Hinge Material: Not Applicable
	Timge Time Not Applicable
G* /	O C T Mathematically P'C Note 11
Cisterns:	Operating Type: Not Applicable Fittings: Not Applicable
	Lever Type: Not Applicable
Basins:	Tap Hole: One Taphole Chain Stay Hole: No
	Template: Not Required Waste Type Req: Slotted
	Overflow Inc: Yes Overflow Cover: Yes
	Inner Bowl Depth (mm): 125mm
	. , , .