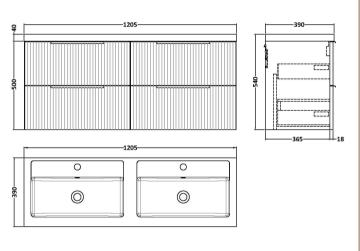
## TECHNICAL DATA SHEET

## ROXOR

Sales Code: DFF1493C Description: 1200 W/H 4-Drawer Vanity & Double Basin



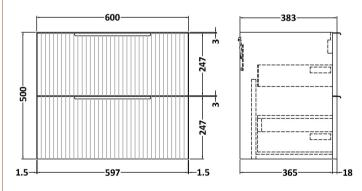


## **Packaging Details**

Barcode: 5056462679310


Sales Code: FLU1493 Description: 600 W/H 2-Drawer Unit

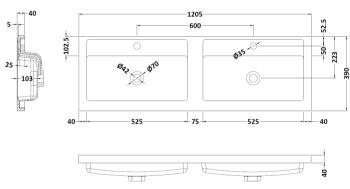




<b>Product Dimensions</b>	
Height (mm):	500
Width (mm):	600
Depth (mm):	383
Nett Weight (kg):	22.5
Packaging Dimensions	
Height (mm):	520
Width (mm):	620
Depth (mm):	405
Gross Weight (kg):	23
Packaging Data	
Box Colour:	Brown Cardboard Box - Printed
Box Qty:	0
Label Size:	0 x 0
Label Colour:	Not Applicable
Label Qty:	0
Outer Box Dimensions (If	Applicable)
Height (mm):	**
Width (mm):	
Depth (mm):	
Gross Weight (kg):	
Barcode:	5056462661056
Product Details	
Country of Origin:	China
Fitting Instruction:	No
CE & UKCA:	
FSC Certified Materials:	Yes
Colour:	Satin Anthracite
Construction Method:	Cam & Wood Dowel
Construction Type:	Rigid
Cabinet Finish:	MFC Painted Gloss
Fascia Finish:	Mdf Painted Gloss
Cabinet Thickness (mm):	16
Fascia Thickness (mm):	18
Drawer Included:	Yes
Drawer Type:	80mm High Metal Softclose
No of Shelves:	0
Hinge Type:	Not Applicable
Hinge Included:	No
Adjustable Legs:	No, Not Required
Fixings Included:	Yes
Handle Style:	Modern
Waste Shroud:	Yes
Handle Included:	Yes, Supplied
Handle Type:	D-Shape

Sales Code: PMB424 Description: Double Polymarble Basin 1205 X 390





<b>Product Dime</b>			
Height (mm):	390		
Width (mm):	1205		
Depth (mm):	157		
Nett Weight (kg)			
Packaging Dir	nensions		
Height (mm):	100		
Width (mm):	1205		
Depth (mm):	400		
Gross Weight (kg	g): 18.12	18.12	
<b>Packaging Dat</b>	ta		
Box Colour:	Brown (	Cardboard Box - Printed	
Box Qty:	1		
Label Size:	100 X	50	
Label Colour:	White L	abel	
Label Qty:	2		
<b>Outer Box Dir</b>	nensions (If Applicable)		
Height (mm):			
Width (mm):			
Depth (mm):			
Gross Weight (kg	g):		
Barcode:	5056211	1815136	
<b>Product Detai</b>	ls		
Country of Origin	n: China		
Fitting Instruction	n: No		
Certification: CE	E & UKCA: No WRAS:	N/A WRAS No: N/A	
Product Material:	Polyma	rble	
Fixing Supplied:	No		
Pans/Bidets:	Trap Style: Not Applicable	Includes Seat: Not Applicable	
Seats:	Seat Type: Not Applicable	Material: Not Applicable	
- Scatts.	Function: Not Applicable Hinge Type: Not Applicable		
Hinge Material: Not Applicable			
	Timge material. Not Applied		
Cisterns: Operating Type: Not Applicable Fittings: Not Lever Type: Not Applicable		cable Fittings: Not Applicable	
	Level Type. Not Applicable	<del>-</del>	
Basins:	Tap Hole: Two Tapholes	Chain Stay Hole: No	
	Template: Not Required	Waste Type Req: Slotted	
	Overflow Inc: Yes	Overflow Cover: Yes	
	Inner Bowl Depth (mm): 103 mm		
	niner Bowr Depuir (milli). 10	5 111111	