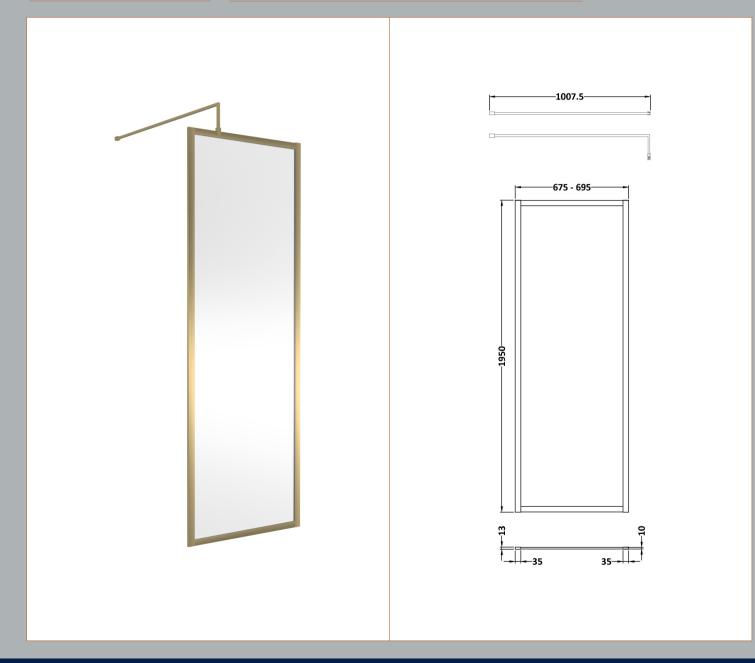
TECHNICAL DATA SHEET

ROXOR


Sales Code: WRFBB1970 Description: Full Frame Wetroom Screen 1950X700x8mm

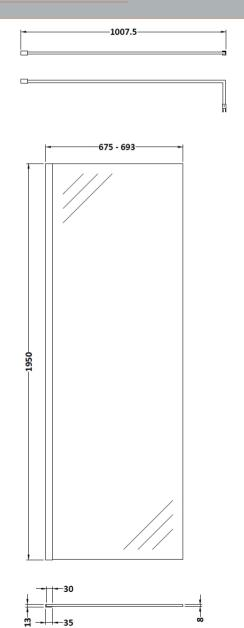


Packaging Details

Barcode: 5056462688534


Sales Code: WRSB700 Description: Wetroom Screen 700 X1950mm

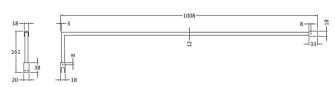




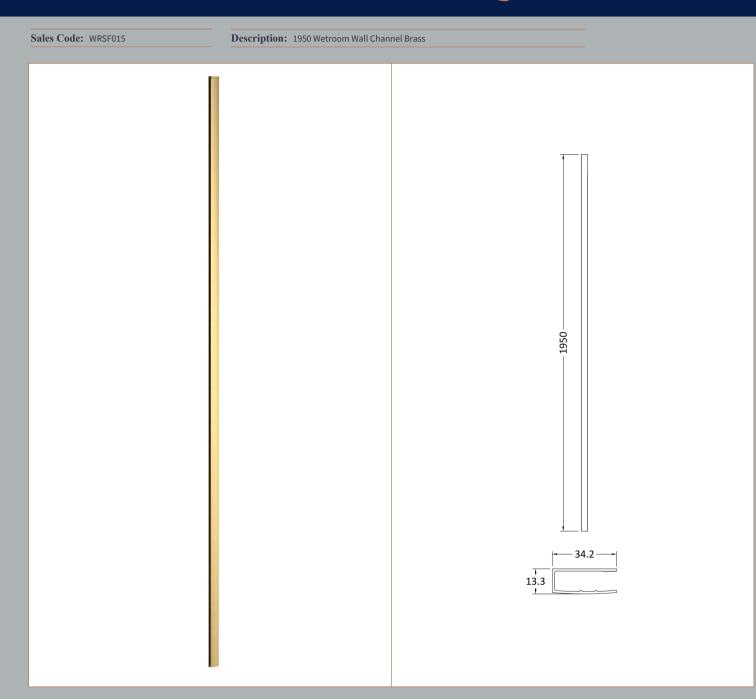
Product Dimensions	
Height (mm):	1950
Width (mm):	700
Depth (mm):	14
Nett Weight (kg):	29.44
Packaging Dimensions	
Height (mm):	65
Width (mm):	730
Length (mm):	2010
Gross Weight (kg):	29.44
Packaging Data	
Box Colour:	Brown Cardboard Box - Printed
Box Qty:	1
Label Size:	100 x 50
Label Colour:	Not Applicable
Label Qty:	0
Outer Box Dimensions (If A	applicable)
Height (mm):	
Width (mm):	
Depth (mm):	
Length (mm):	
Gross Weight (kg):	
Barcode:	5055369007424
Product Details	
Country of Origin:	China
Fitting Instruction:	No
CE & UKCA:	Yes
Profile Material:	Aluminium
Profile Finish:	Polished Chrome
Adjustments (mm):	675mm-693mm
Entry Width (mm):	N/A
Swing In Dim (mm):	N/A
Swing Out Dim (mm):	N/A
Radius (mm):	Not Applicable
Glass Thickness (mm):	8
Easy Fit:	No
Easy Clean:	Yes
Handle Style:	Not Applicable
Handle Material:	Not Applicable
Enclosure Design:	Frameless
Wheel Type:	Not Applicable
Support Bar Included:	Support Bar Included
Extras:	None

Description: Wetroom Screen Support Arm Brass Sales Code: FIX025





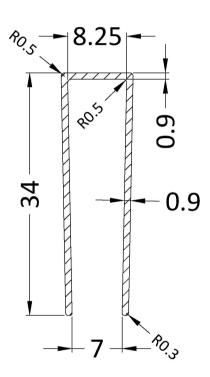
Product Dimensions	
Height (mm):	15
Width (mm):	150
Depth (mm):	1000
Nett Weight (kg):	0.67
Packaging Dimensions	
Height (mm):	35
Width (mm):	160
Length (mm):	1020
Gross Weight (kg):	0.7
Packaging Data	
Box Colour:	Brown Cardboard Box
Box Qty:	1
Label Size:	100 x 50
Label Colour:	White Label
Label Qty:	1
Outer Box Dimensions (If Ap	plicable)
Height (mm):	
Width (mm):	
Depth (mm):	
Length (mm):	
Gross Weight (kg):	
Barcode:	5056462611884
Product Details	
Country of Origin:	China
Fitting Instruction:	No
CE & UKCA:	N/A
Profile Material:	Stainless Steel
Profile Finish:	Brushed Brass
Adjustments (mm):	N/A
Entry Width (mm):	N/A
Swing In Dim (mm):	N/A
Swing Out Dim (mm):	N/A
Radius (mm):	Not Applicable
Glass Thickness (mm):	
Easy Fit:	Not Applicable
Easy Clean:	Not Applicable
Handle Style:	Not Applicable
Handle Material:	Not Applicable
Enclosure Design:	Not Applicable
Wheel Type:	Not Applicable
Support Bar Included:	
Extras:	None



Product Dimensions	
Height (mm):	1950
Width (mm):	
Depth (mm):	
Nett Weight (kg):	0.8
Packaging Dimensions	
Height (mm):	45
Width (mm):	185
Length (mm):	1970
Gross Weight (kg):	0.8
Packaging Data	
Box Colour:	Brown Cardboard Box - Printed
Box Qty:	1
Label Size:	100 x 50
Label Colour:	White Label
Label Qty:	1
Outer Box Dimensions (If Appl	licable)
Height (mm):	
Width (mm):	
Depth (mm):	
Length (mm):	
Gross Weight (kg):	
Barcode:	5056462611860
Product Details	
Country of Origin:	China
Fitting Instruction:	No
CE & UKCA:	N/A
Profile Material:	Aluminium
Profile Finish:	Brushed Brass
Adjustments (mm):	18mm
Entry Width (mm):	N/A
Swing In Dim (mm):	N/A
Swing Out Dim (mm):	N/A
Radius (mm):	Not Applicable
Glass Thickness (mm):	
Easy Fit:	Not Applicable
Easy Clean:	Not Applicable
Handle Style:	Not Applicable
Handle Material:	Not Applicable
Enclosure Design:	Not Applicable
Wheel Type:	Not Applicable
Support Bar Included:	Support Bar Not Included
Extras:	None

Sales Code: WRSF015UF Description: 1950mm Undrilled Flat Profile





OVERALL LENGTH 1950mm

Product Dimensions		
Height (mm):	1950	
Width (mm):	34	
Depth (mm):	13	
Nett Weight (kg):	1.01	
Packaging Dimensions		
Height (mm):	45	
Width (mm):	185	
Length (mm):	1970	
Gross Weight (kg):	1.42	
Packaging Data		
Box Colour:	Brown Cardboard Box	
Box Qty:	1	
Label Size:	50 x 100	
Label Colour:	White Label	
Label Qty:	1	
Outer Box Dimensions (I	f Applicable)	
Height (mm):		
Width (mm):		
Depth (mm):		
Length (mm):		
Gross Weight (kg):		
Barcode:	5056462618975	
Product Details		
Country of Origin:	China	
Fitting Instruction:	No	
CE & UKCA:	N/A	
Profile Material:	Aluminium	
Profile Finish:	Brushed Brass	
Adjustments (mm):	18 mm	
Entry Width (mm):	N/A	
Swing In Dim (mm):	N/A	
Swing Out Dim (mm):	N/A	
Radius (mm):		
Glass Thickness (mm):		
Easy Fit:	Not Applicable	
Easy Clean:	Not Applicable	
Handle Style:	Not Applicable	
Handle Material:	Not Applicable	
Enclosure Design:	Not Applicable	
Wheel Type:	Not Applicable	
Support Bar Included:	Support Bar Not Included	

None

Extras: