
## TECHNICAL DATA SHEET



5056211888703



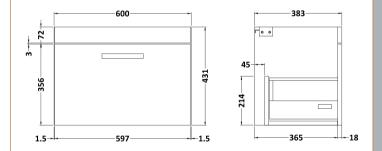
## TECHNICAL DATA SHEET

ROXOR

Sales Code: MOE183

**Description:** 600 Wall Hung Single Drawer Basin Unit





Product Dimensions	
Height (mm):	430
Width (mm):	600
Depth (mm):	383
Nett Weight (kg):	13
Packaging Dimensions	
Height (mm):	450
Width (mm):	620
Depth (mm):	405
Gross Weight (kg):	13.5
Packaging Data	
Box Colour:	Brown Cardboard Box - Printed
Box Qty:	0
Label Size:	0 x 0
Label Colour:	White Label
Label Qty:	2
Outer Box Dimensions (If A	applicable)
Height (mm):	
Width (mm):	
Depth (mm):	
Gross Weight (kg):	
Barcode:	5055275880661
Product Details	
Country of Origin:	China
Fitting Instruction:	No
CE Certification:	N/A
FSC Certified Materials:	Yes
Colour:	Gloss White
Construction Method:	Cam & Wood Dowel
Construction Type:	Rigid
Cabinet Finish:	MFC Painted Gloss
Fascia Finish:	Mdf Painted Gloss
Cabinet Thickness (mm):	16
Fascia Thickness (mm):	18
Drawer Included:	Yes
Drawer Type:	80mm High Metal Softclose
No of Shelves:	0
Hinge Type:	Not Applicable
Hinge Included:	Not Applicable
Adjustable Legs:	No, Not Required
Fixings Included:	Yes
Handle Style:	Contemporary
Waste Shroud:	Yes
Handle Included:	Yes, Supplied
Handle Type:	D-Shape

ROXOR

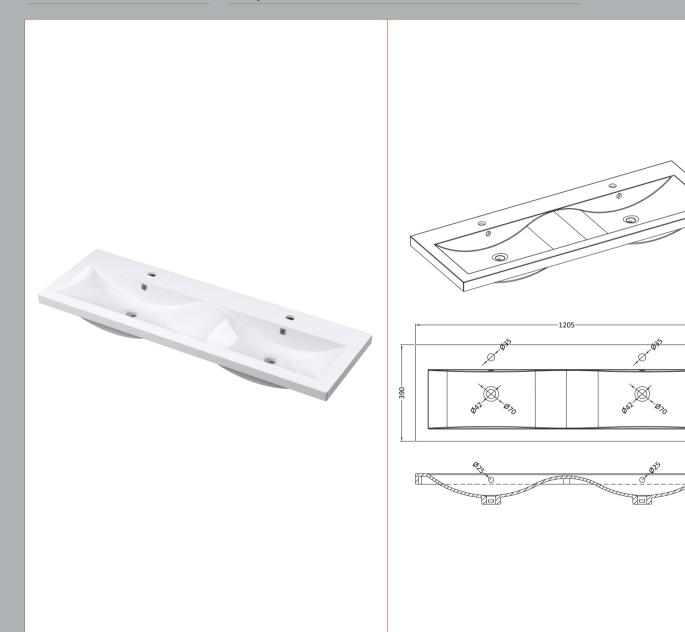
Ø

 $\bigotimes$ `Øzo

40

Sales Code: CBM424

**Description:** Double Ceramic Basin 1208X392



Product Dime Height (mm):	390	
Width (mm):	1205	
Depth (mm):	175	
Nett Weight (kg)		
Packaging Dir		
0 0		
Height (mm): Width (mm):	205	
Depth (mm):	510	
Gross Weight (kg		
Packaging Dat		
	Brown Cardboard Box - Printed	
Box Colour:	1	
Box Qty: Label Size:	100 x 50	
Label Colour:	White Label	
Label Oty:	2	
	nensions (If Applicable)	
Height (mm): Width (mm):		
Depth (mm):		
Gross Weight (kg	<u>.</u>	
Barcode:	5056211875826	
Product Detai		
Country of Origin		
Fitting Instruction Certification:		
Product Material		
Fixing Supplied:	No	
Pans/Bidets:	Trap Style: Not Applicable Includes Seat: Not Applicable	
Seats:	Seat Type: Not Applicable Material: Not Applicable	
	Function: Not Applicable Hinge Type: Not Applicable	
	Hinge Material: Not Applicable	
Cisterns:	Operating Type: Not Applicable Fittings: Not Applicable	
	Lever Type: Not Applicable	
Basins:	Tap Hole: Two Tapholes Chain Stay Hole: No	
	Template: Not Required Waste Type Req: Slotted	
	Overflow Inc: Yes Overflow Cover: Yes	