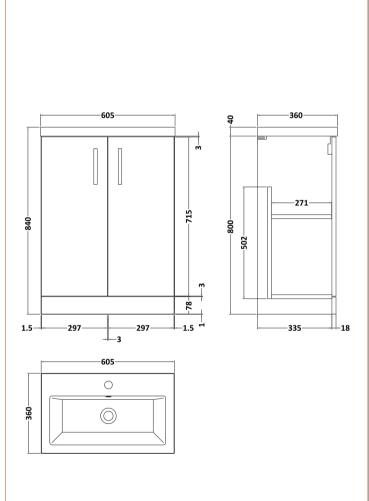
TECHNICAL DATA SHEET

ROXOR

Sales Code: PAL031E Description: 600 Fs 2-Door Vanity & Ceramic Basin



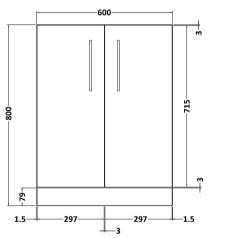


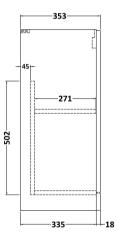
Packaging Details

Barcode: 5056678414088

Sales Code: NVF2203 Description: 600 Fs 2-Door Unit (335 Deep)








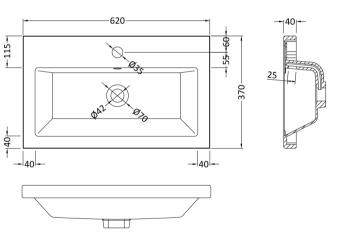
Handle Type:

Product Dimensions	
Height (mm):	800
Width (mm):	600
Depth (mm):	353
Nett Weight (kg):	19.5
Packaging Dimensions	
Height (mm):	835
Width (mm):	620
Depth (mm):	375
Gross Weight (kg):	20
Packaging Data	
Box Colour:	Brown Cardboard Box - Printed
Box Qty:	0
Label Size:	0 x 0
Label Colour:	White Label
Label Qty:	2
Outer Box Dimensions (If	Applicable)
Height (mm):	**
Width (mm):	
Depth (mm):	
Gross Weight (kg):	
Barcode:	5056678405932
Product Details	
Country of Origin:	China
Fitting Instruction:	No
CE & UKCA:	N/A
FSC Certified Materials:	Yes
Colour:	Satin Grey
Construction Method:	Cam & Wood Dowel
Construction Type:	Rigid
Cabinet Finish:	MFC Painted Matt
Fascia Finish:	Mdf Painted Matt
Cabinet Thickness (mm):	16
Fascia Thickness (mm):	18
Drawer Included:	No
Drawer Type:	Not Applicable
No of Shelves:	1
Hinge Type:	95 Degree Soft Close
Hinge Included:	Yes, Supplied
Adjustable Legs:	No, Not Required
Fixings Included:	Yes
Handle Style:	Contemporary
Waste Shroud:	No
Handle Included:	Yes, Supplied

D-Shape

Sales Code: CBM313 Description: Ceramic Rear Tap Basin 605X360





Product Dime	nsions	
Height (mm):	150	
Width (mm):	610	
Depth (mm):	370	
Nett Weight (kg)		
Packaging Dir		
Height (mm):	655	
Width (mm):	420	
Depth (mm):	200	
Gross Weight (kg		
Packaging Da		
Box Colour:	Brown Cardboard Box - Printed	
Box Qty:	1	
Label Size:	100 x 50	
Label Colour:	White Label	
Label Qty:	2	
Outer Box Dir	mensions (If Applicable)	
Height (mm):		
Width (mm):		
Depth (mm):		
Gross Weight (kg	g):	
Barcode:	5056211875833	
Product Detai	ls	
Country of Origin	n: China	
Fitting Instruction	n: No	
Certification: CE	E & UKCA: No WRAS: N/A WRAS No: N/A	
Product Material	: Vitreous China	
Fixing Supplied:	No	
Pans/Bidets:	Trap Style: Not Applicable Includes Seat: Not Applicable	
Seats:	Seat Type: Not Applicable Material: Not Applicable	
- Scatts.	Function: Not Applicable Hinge Type: Not Applicable	
	Hinge Material: Not Applicable	
	The state of the s	
C:-4	Operating Type: Not Applicable Fittings: Not Applicable	
Cisterns:		
	Lever Type: Not Applicable	
Basins:	Tap Hole: One Taphole Chain Stay Hole: No	
	Template: Not Required Waste Type Req: Slotted	
	Overflow Inc: Yes Overflow Cover: Yes	
	Inner Bowl Depth (mm): 103mm	