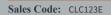
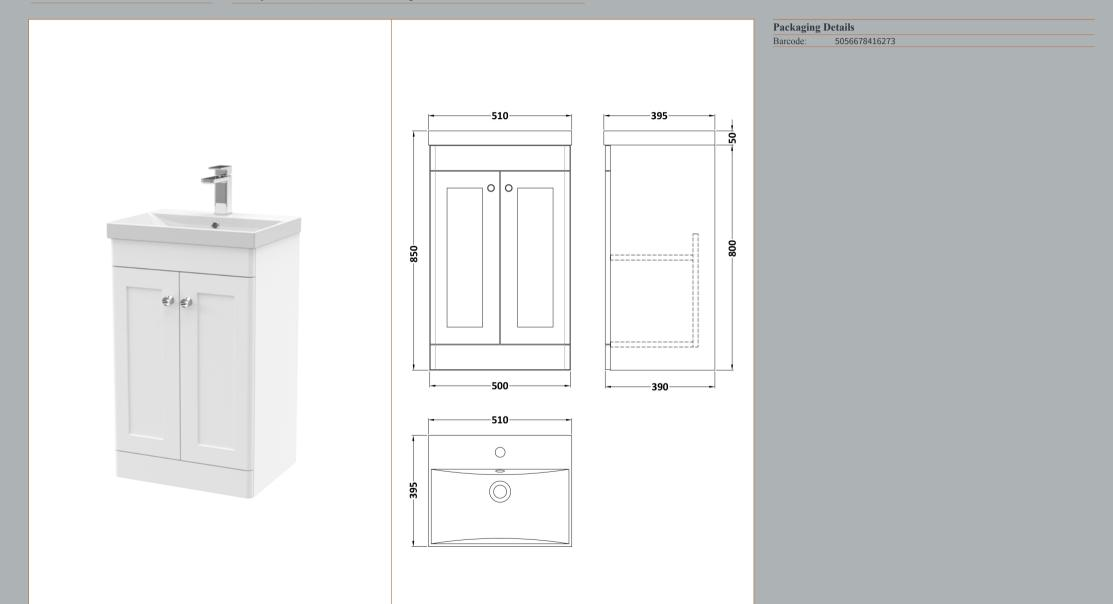
TECHNICAL DATA SHEET





Description: 500 F/S 2-Door Unit & Thin-Edged Basin



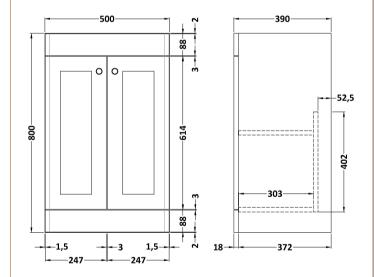
TECHNICAL DATA SHEET

ROXOR

Sales Code: CLA123

Description: 500 F/S 2-Door Unit (800X500x390)





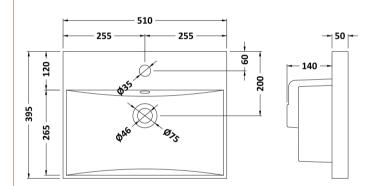
Product Dimensions	
Height (mm):	800
Width (mm):	500
Depth (mm):	390
Nett Weight (kg):	21
Packaging Dimensions	
Height (mm):	835
Width (mm):	525
Depth (mm):	415
Gross Weight (kg):	21.5
Packaging Data	
Box Colour:	Brown Cardboard Box
Box Qty:	1
Label Size:	100 x 50
Label Colour:	White Label
Label Qty:	2
Outer Box Dimensions (If A	Applicable)
Height (mm):	11 7
Width (mm):	
Depth (mm):	
Gross Weight (kg):	
Barcode:	5056462643106
Product Details	
Country of Origin:	China
Fitting Instruction:	No
CE & UKCA:	N/A
FSC Certified Materials:	Yes
Colour:	Satin White
Construction Method:	Cam & Wood Dowel
Construction Type:	Rigid
Cabinet Finish:	MFC Painted Matt
Fascia Finish:	Mdf Painted Matt
Cabinet Thickness (mm):	18
Fascia Thickness (mm):	18
Drawer Included:	No
Drawer Type:	Not Applicable
No of Shelves:	1
Hinge Type:	95 Degree Clip-On Soft Close
Hinge Included:	Yes, Supplied
Adjustable Legs:	No, Not Required
Fixings Included:	Yes
Handle Style:	Traditional
Waste Shroud:	Not Applicable
Handle Included:	Yes, Supplied
Handle Type:	Knob

ROXOR

Sales Code: NVM032

Description: 500 Thin Edged Basin 1Th





Product Dime	isions	
Height (mm):	170	
Width (mm):	510	
Depth (mm):	395	
Nett Weight (kg):		
Packaging Din	nensions	
Height (mm):	190	
Width (mm):	530	
Depth (mm):	415	
Gross Weight (kg		
Packaging Dat		
Box Colour:	Brown Cardboard Box - Printed	
Box Qty:	1	
Label Size:	100 x 50	
Label Colour:	White Label	
Label Qty:	2	
	nensions (If Applicable)	
Height (mm):		
Width (mm):		
Depth (mm):		
Gross Weight (kg		
Barcode:	5056211853411	
Product Detail		
Country of Origin		
Fitting Instruction		
Certification: CE Product Material:		
Fixing Supplied:	No	
Pans/Bidets:	Trap Style: Not Applicable Includes Seat: Not Applicable	
Seats:	Seat Type: Not Applicable Material: Not Applicable	
	Function: Not Applicable Hinge Type: Not Applicable	
	Hinge Material: Not Applicable	
Cistoma	Operating Type: Not Applicable Eittinger Net Applicable	
Cisterns:	Operating Type: Not Applicable Fittings: Not Applicable Lever Type: Not Applicable	
	сечентуре: постаррисарте	
Basins:	Tap Hole: One Taphole Chain Stay Hole: No	
	Template: Not Required Waste Type Reg: Slotted	
	Overflow Inc: Yes Overflow Cover: Yes	
	Inner Bowl Depth (mm): 125mm	