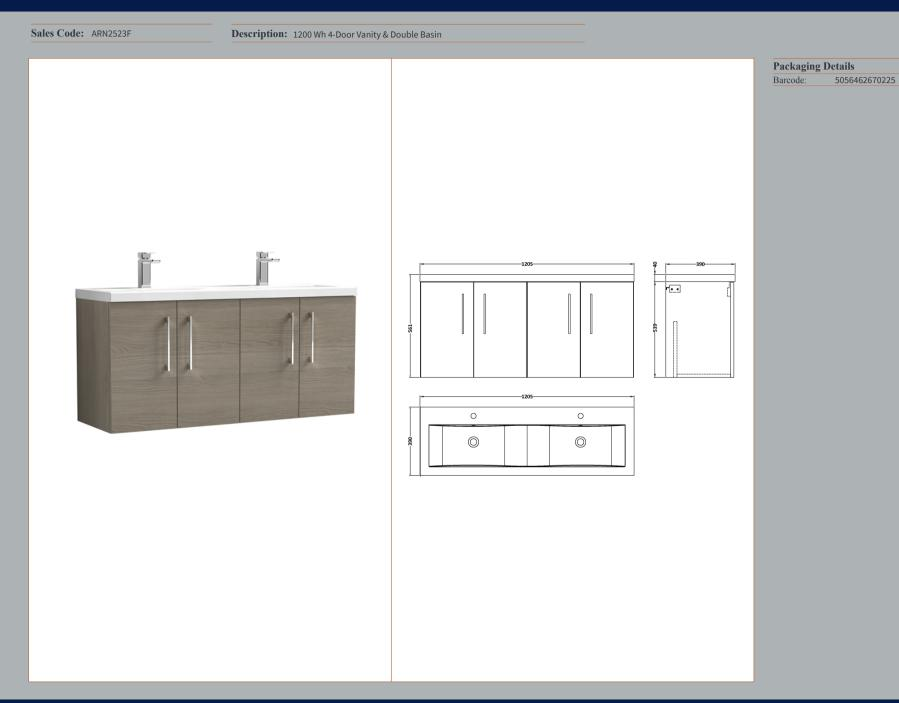
TECHNICAL DATA SHEET





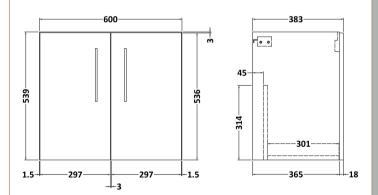
TECHNICAL DATA SHEET

ROXOR

Sales Code: NVF2523

Description: 600 Wh 2-Door Unit (365 Deep)





Product Dimensions	
Height (mm):	539
Width (mm):	600
Depth (mm):	383
Nett Weight (kg):	14.2
Packaging Dimensions	
Height (mm):	560
Width (mm):	620
Depth (mm):	405
Gross Weight (kg):	14.7
Packaging Data	
Box Colour:	Brown Cardboard Box
Box Qty:	1
Label Size:	100 x 50
Label Colour:	White Label
Label Oty:	2
Outer Box Dimensions (If A	Annlicable)
Height (mm):	(ppicable)
Width (mm):	
Depth (mm):	
Gross Weight (kg):	
Barcode:	5056462660011
Product Details	303040200011
Country of Origin:	United Kingdom
Fitting Instruction:	United Kingdom No
CE Certification:	N/A
FSC Certified Materials:	Yes
Colour:	Grey Vicenza Oak
Construction Method:	Cam & Wood Dowel
Construction Type:	Rigid
Cabinet Finish:	MFC Textured Woodgrain
Fascia Finish:	MFC Textured Woodgrain
Cabinet Thickness (mm):	18
Fascia Thickness (mm):	18
Drawer Included:	No
Drawer Type:	Not Applicable
No of Shelves:	0
Hinge Type:	95 Degree Clip-On Soft Close
Hinge Included:	Yes, Supplied
Adjustable Legs:	No, Not Required
Fixings Included:	Yes
Handle Style:	Contemporary
Waste Shroud:	No
Handle Included:	Yes, Supplied
Handle Type:	D-Shape

ROXOR

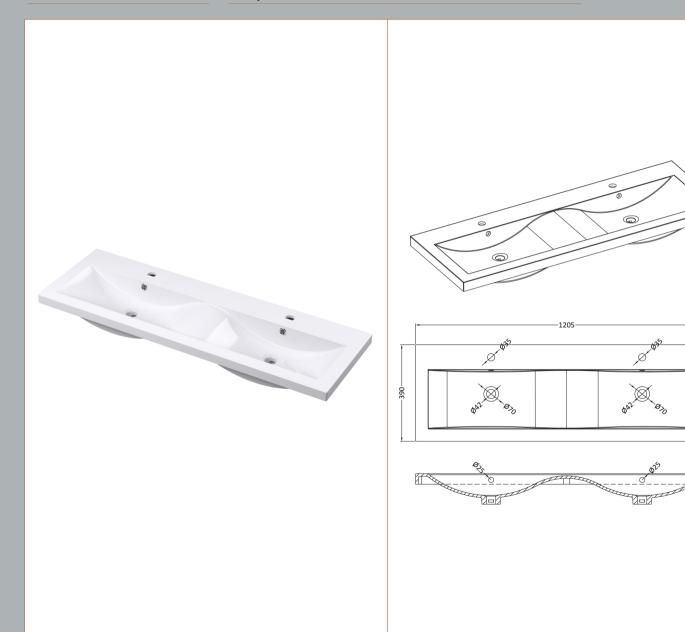
Ø

 \bigotimes `Øzo

40

Sales Code: CBM424

Description: Double Ceramic Basin 1208X392



Product Dime Height (mm):	390		
Width (mm):	1205		
Depth (mm):	175		
Nett Weight (kg)			
Packaging Dir			
0 0			
Height (mm): Width (mm):	205		
Depth (mm):	510		
Gross Weight (kg			
Packaging Dat			
	Brown Cardboard Box - Printed		
Box Colour:	1		
Box Qty: Label Size:	100 x 50		
Label Colour:	White Label		
Label Oty:	2		
	nensions (If Applicable)		
Height (mm): Width (mm):			
Depth (mm):			
Gross Weight (kg	<u>.</u>		
Barcode:	5056211875826		
Product Detai			
Country of Origin			
Fitting Instruction Certification:			
Product Material			
Fixing Supplied:	No		
Pans/Bidets:	Trap Style: Not Applicable Includes Seat: Not Applicable		
Seats:	Seat Type: Not Applicable Material: Not Applicable		
	Function: Not Applicable Hinge Type: Not Applicable		
	Hinge Material: Not Applicable		
Cisterns:	Operating Type: Not Applicable Fittings: Not Applicable		
	Lever Type: Not Applicable		
Basins:	Tap Hole: Two Tapholes Chain Stay Hole: No		
	Template: Not Required Waste Type Req: Slotted		
	Overflow Inc: Yes Overflow Cover: Yes		