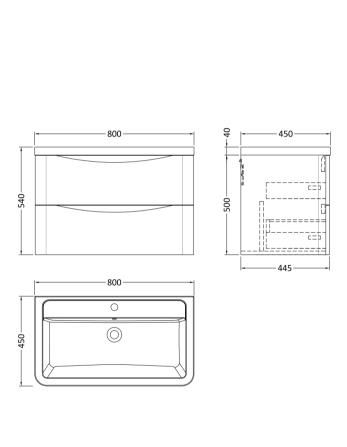
TECHNICAL DATA SHEET

ROXOR

Sales Code: LUN1404A Description: 800 W/H 2-Drawer Unit & Ceramic Basin



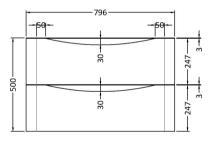


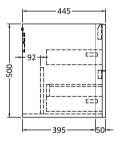
Packaging Details

Barcode: 5056462646060

Sales Code: SML1495 Description: 800 W/H 2-Drawer Unit








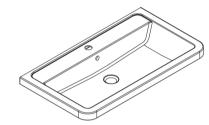
Handle Type:

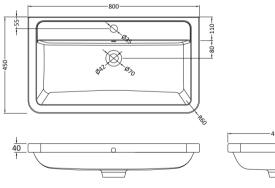
Product Dimensions	
Height (mm):	500
Width (mm):	796
Depth (mm):	445
Nett Weight (kg):	31.5
Packaging Dimensions	
Height (mm):	540
Width (mm):	840
Depth (mm):	480
Gross Weight (kg):	32
Packaging Data	
Box Colour:	Brown Cardboard Box - Printed
Box Qty:	1
Label Size:	100 x 50
Label Colour:	White Label
Label Qty:	2
Outer Box Dimensions (If A	Applicable)
Height (mm):	
Width (mm):	
Depth (mm):	
Gross Weight (kg):	
Barcode:	5056462694702
Product Details	
Country of Origin:	China
Fitting Instruction:	No
CE Certification:	N/A
FSC Certified Materials:	Yes
Colour:	Satin Anthracite
Construction Method:	Cam & Wood Dowel
Construction Type:	Rigid
Cabinet Finish:	MFC Painted Matt
Fascia Finish:	Mdf Painted Matt
Cabinet Thickness (mm):	18
Fascia Thickness (mm):	18
Drawer Included:	Yes
Drawer Type:	80mm High Metal S/C Inc Galler
No of Shelves:	0
Hinge Type:	Not Applicable
Hinge Included:	Not Applicable
Adjustable Legs:	No
Fixings Included:	Yes
Handle Style:	Contemporary
Waste Shroud:	Yes
Handle Included:	Yes

Inset

Sales Code: CBM005 Description: Ceramic Basin 800X450







Product Dimer	nsions
Height (mm):	450
Width (mm):	800
Depth (mm):	157
Nett Weight (kg):	18.12
Packaging Din	nensions
Height (mm):	470
Width (mm):	840
Depth (mm):	167
Gross Weight (kg	18.12
Packaging Dat	a
Box Colour:	Brown Cardboard Box - Printed
Box Qty:	1
Label Size:	100 x 50
Label Colour:	White Label
Label Qty:	2
Outer Box Din	nensions (If Applicable)
Height (mm):	
Width (mm):	
Depth (mm):	
Gross Weight (kg	f):
Barcode:	5056211875802
Product Detail	ds .
Country of Origin	n: China
Fitting Instruction	n: No
Certification:	CE: No WRAS: N/A WRAS No: N/A
Product Material:	Vitreous China
Fixing Supplied:	No
Pans/Bidets:	Trap Style: Not Applicable Includes Seat: Not Applicable
Seats:	Seat Type: Not Applicable Material: Not Applicable
	Function: Not Applicable Hinge Type: Not Applicable
	Hinge Material: Not Applicable
Cisterns:	Operating Type: Not Applicable Fittings: Not Applicable
	Lever Type: Not Applicable
Basins:	Tap Hole: One Taphole Chain Stay Hole: No

Template: Not Required

Inner Bowl Depth (mm): 105mm

Overflow Inc: Yes

Waste Type Req: Slotted

Overflow Cover: Yes