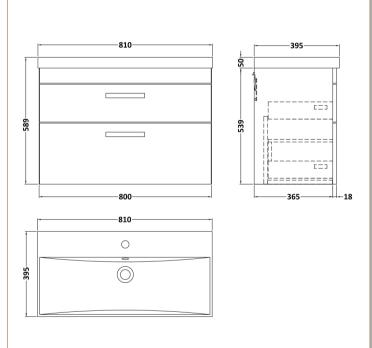
TECHNICAL DATA SHEET

ROXOR

Sales Code: ATH068D Description: 800 Wh 2-Drawer Vanity & Basin 3



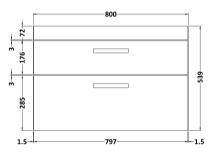


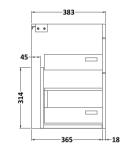
Packaging Details

Barcode: 5056211864233

Sales Code: MOD675 Description: 800 Wall Hung 2-Drawer Basin Unit







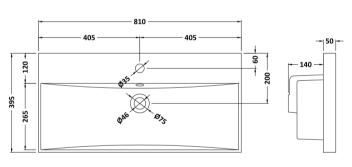
Handle Type:

Product Dimensions	
Height (mm):	538
Width (mm):	800
Depth (mm):	383
Nett Weight (kg):	24
Packaging Dimensions	
Height (mm):	560
Width (mm):	820
Depth (mm):	405
Gross Weight (kg):	24.5
Packaging Data	
Box Colour:	Brown Cardboard Box
Box Qty:	1
Label Size:	100 x 50
Label Colour:	White Label
Label Qty:	2
Outer Box Dimensions (If	Applicable)
Height (mm):	
Width (mm):	
Depth (mm):	
Gross Weight (kg):	
Barcode:	5055275825747
Product Details	
Country of Origin:	United Kingdom
Fitting Instruction:	No
CE & UKCA:	N/A
FSC Certified Materials:	Yes
Colour:	Black Woodgrain
Construction Method:	Cam & Wood Dowel
Construction Type:	Rigid
Cabinet Finish:	MFC Textured Woodgrain
Fascia Finish:	MFC Textured Woodgrain
Cabinet Thickness (mm):	18
Fascia Thickness (mm):	18
Drawer Included:	Yes
Drawer Type:	80mm High Metal Softclose
No of Shelves:	0
Hinge Type:	Not Applicable
Hinge Included:	Not Applicable
Adjustable Legs:	No, Not Required
Fixings Included:	Yes
Handle Style:	Contemporary
Waste Shroud:	Yes
Handle Included:	Yes, Supplied

D-Shape

Sales Code: NVM035 Description: 800 Thin Edged Basin 1Th





D d 4 D:	
Product Dime	
Height (mm):	170
Width (mm):	810
Depth (mm):	395
Nett Weight (kg)	
Packaging Dir	nensions
Height (mm):	190
Width (mm):	830
Depth (mm):	415
Gross Weight (kg	g): 15
Packaging Da	ta
Box Colour:	Brown Cardboard Box
Box Qty:	1
Label Size:	100 x 50
Label Colour:	White Label
Label Qty:	2
Outer Box Dir	mensions (If Applicable)
Height (mm):	
Width (mm):	
Depth (mm):	
Gross Weight (kg	g):
Barcode:	5056211853435
Product Detai	ls
Country of Origin	n: China
Fitting Instructio	n: No
Certification: CI	E & UKCA: No WRAS: N/A WRAS No: N/A
Product Material	: Vitreous China
Fixing Supplied:	No
Pans/Bidets:	Trap Style: Not Applicable Includes Seat: Not Applicable
I tills/Diacts.	mendes seat. Not applicable
Seats:	Seat Type: Not Applicable Material: Not Applicable
Seats:	Function: Not Included Hinge Type: Not Relevant
	2 71
	Hinge Material: Not Applicable
	<u> </u>
Cisterns:	Operating Type: Not Applicable Fittings: None Included
	Lever Type: Not Applicable
Basins:	Tap Hole: One Taphole Chain Stay Hole: No
Basins:	
	Overflow Inc: Not Applicable Overflow Cover: Yes
	Inner Bowl Depth (mm): 125mm