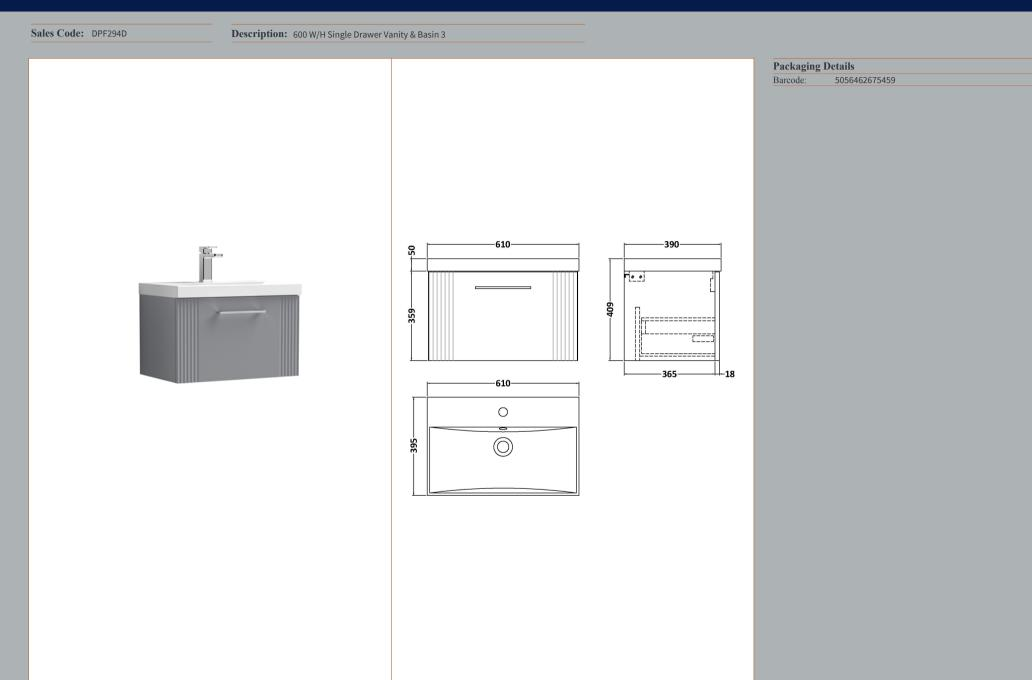
TECHNICAL DATA SHEET






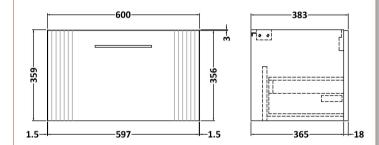
TECHNICAL DATA SHEET

ROXOR

Sales Code: FLT294

Description: 600 W/H Single Drawer Unit





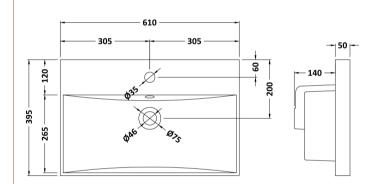
Product Dimensions			
Height (mm):	359		
Width (mm):	600		
Depth (mm):	383		
Nett Weight (kg):	13		
Packaging Dimensions			
Height (mm):	380		
Width (mm):	620		
Depth (mm):	405		
Gross Weight (kg):	13.5		
Packaging Data			
Box Colour:	Brown Cardboard Box - Printed		
Box Qty:	0		
Label Size:	0 x 0		
Label Colour:	Not Applicable		
Label Qty:	0		
Outer Box Dimensions (If A	pplicable)		
Height (mm):			
Width (mm):			
Depth (mm):			
Gross Weight (kg):			
Barcode:	5056462655451		
Product Details			
Country of Origin:	China		
Fitting Instruction:	No		
CE & UKCA:			
FSC Certified Materials:	Yes		
Colour:	Satin Grey		
Construction Method:	Cam & Wood Dowel		
Construction Type:	Rigid		
Cabinet Finish:	MFC Painted Gloss		
Fascia Finish:	Mdf Painted Gloss		
Cabinet Thickness (mm):	16		
Fascia Thickness (mm):	18		
Drawer Included:	Yes		
Drawer Type:	80mm High Metal S/C Inc Galler		
No of Shelves:	0		
Hinge Type:	Not Applicable		
Hinge Included:	No		
Adjustable Legs:	No, Not Required		
Fixings Included:	Yes		
Handle Style:	Modern		
Waste Shroud:	Yes		
Handle Included:	Yes, Supplied		
Handle Type:	Finger Pull		

ROXOR

Sales Code: NVM033

Description: 600 Thin Edged Basin 1Th





Product Dime				
Height (mm):		170		
Width (mm):		610		
Depth (mm):		395		
Nett Weight (kg):		11		
Packaging Din	nensions			
Height (mm):		190		
Width (mm):		630		
Depth (mm):		415		
Gross Weight (kg):	11.5		
Packaging Dat	a			
Box Colour:		Brown Card	board Box - Printed	
Box Qty:		1		
Label Size:		100 x 50		
Label Colour:		White Label		
Label Qty:		2		
Outer Box Din	nensions (If Appli	cable)		
Height (mm):				
Width (mm):				
Depth (mm):				
Gross Weight (kg):			
Barcode:		5056211853	428	
Product Detail	s			
Country of Origin	L.	China		
Fitting Instruction:		No		
Certification: CE		WRAS: N/A	WRAS No: N/A	
Product Material:		Vitreous Chi	na	
Fixing Supplied:		No		
Pans/Bidets:	Trap Style: Not App	alicable	Includes Seat: Not Applicable	
Tans/Diucts.	Trap Style. Not App		menudes seat. Not Applicable	
Seats:	Seat Type: Not App	olicable	Material: Not Applicable	
	Function: Not Applicable		Hinge Type: Not Applicable	
	Hinge Material: Not			
Cisterns:	Operating Type: Not Applicable Fittings: Not Applicable			
Cisterns.	Lever Type: Not Applicable			
	Level Type. Not Ap	plicable		
Basins:	Tap Hole: One Tap	hole	Chain Stay Hole: No	
	Template: Not Required		Waste Type Req: Slotted	
	Overflow Inc: Yes		Overflow Cover: Yes	
	0.0.11000 110. 105		Overnow Cover. 165	