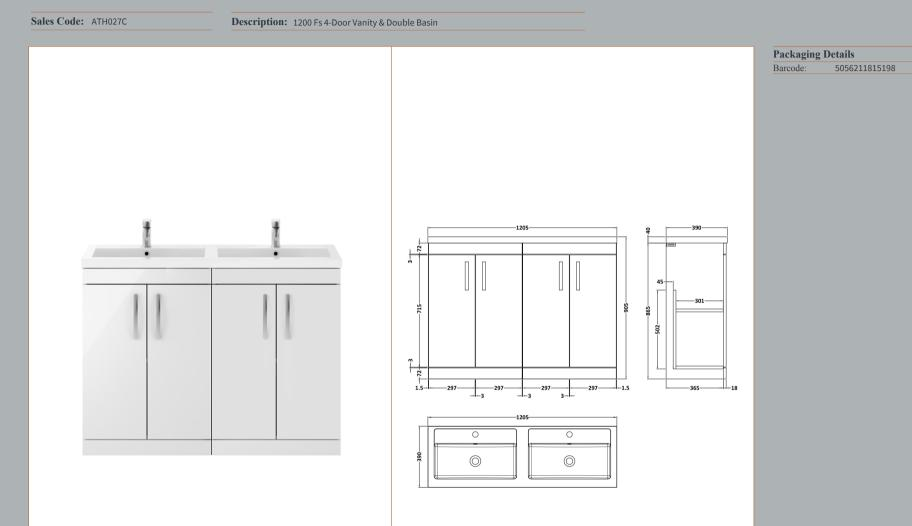
TECHNICAL DATA SHEET



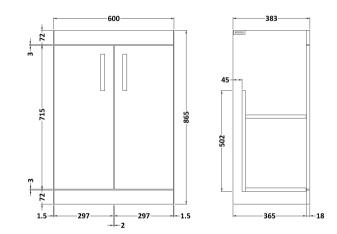


TECHNICAL DATA SHEET

ROXOR

Sales Code: MOE103





Product Dimensions		
Height (mm):	865	
Width (mm):	600	
Depth (mm):	383	
Nett Weight (kg):	21	
Packaging Dimensions		
Height (mm):	405	
Width (mm):	620	
Depth (mm):	885	
Gross Weight (kg):	21.5	
Packaging Data		
Box Colour:	Brown Cardboard Box - Printed	
Box Qty:	0	
Label Size:	0 x 0	
Label Colour:	White Label	
Label Qty:	2	
Outer Box Dimensions (If A	Applicable)	
Height (mm):	TT (()	
Width (mm):		
Depth (mm):		
Gross Weight (kg):		
Barcode:	5055275880623	
Product Details		
Country of Origin:	China	
Fitting Instruction:	No	
CE & UKCA:	N/A	
FSC Certified Materials:	Yes	
Colour:	Gloss White	
Construction Method:	Cam & Wood Dowel	
Construction Type:	Rigid	
Cabinet Finish:	MFC Painted Gloss	
Fascia Finish:	Mdf Painted Gloss	
Cabinet Thickness (mm):	16	
Fascia Thickness (mm):	18	
Drawer Included:	No	
Drawer Type:	Not Applicable	
No of Shelves:	1	
Hinge Type:	95 Degree Clip-On Soft Close	
Hinge Included:	Yes, Supplied	
Adjustable Legs:	No, Not Required	
Fixings Included:	Yes	
Handle Style:	Contemporary	
Waste Shroud:	No	
Handle Included:	Yes, Supplied	
Handle Type:	D-Shape	

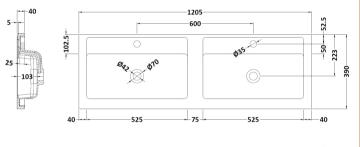
TECHNICAL DATA SHEET

ROXOR

Sales Code: PMB424

Description: Double Polymarble Basin 1205 X 390







Product Dime			
Height (mm):	390	390	
Width (mm):	1205	1205	
Depth (mm):	157	157	
Nett Weight (kg):	18.12		
Packaging Din	nensions		
Height (mm):	100	100	
Width (mm):	1205	1205	
Depth (mm):	400	400	
Gross Weight (kg): 18.12		
Packaging Dat	a		
Box Colour:	Brown	Cardboard Box - Printed	
Box Qty:	1	1	
Label Size:	100 X	100 x 50	
Label Colour:	White L	White Label	
Label Qty:	2	2	
Outer Box Din	nensions (If Applicable)		
Height (mm):	,		
Width (mm):			
Depth (mm):			
Gross Weight (kg	·):		
Barcode:	505621	1815136	
Product Detail	s		
Country of Origir	n: China		
Fitting Instruction	n: No		
Certification: CE	& UKCA: No WRAS:	N/A WRAS No: N/A	
Product Material:	Polyma	ırble	
Fixing Supplied:	No		
Pans/Bidets:	Trap Style: Not Applicable	Includes Seat: Not Applicable	
Seats:	Seat Type: Not Applicable	Material: Not Applicable	
	Function: Not Applicable Hinge Type: Not Applicable		
	Hinge Material: Not Applicable		
Cisterns:	Operating Type: Not Appli	cable Fittings: Not Applicable	
Cisterns.	Lever Type: Not Applicable		
		-	
Basins:	Tap Hole: Two Tapholes	Chain Stay Hole: No	
	Template: Not Required	Waste Type Req: Slotted	
	Overflow Inc: Yes	Overflow Cover: Yes	
	Inner Bowl Depth (mm): 10		