
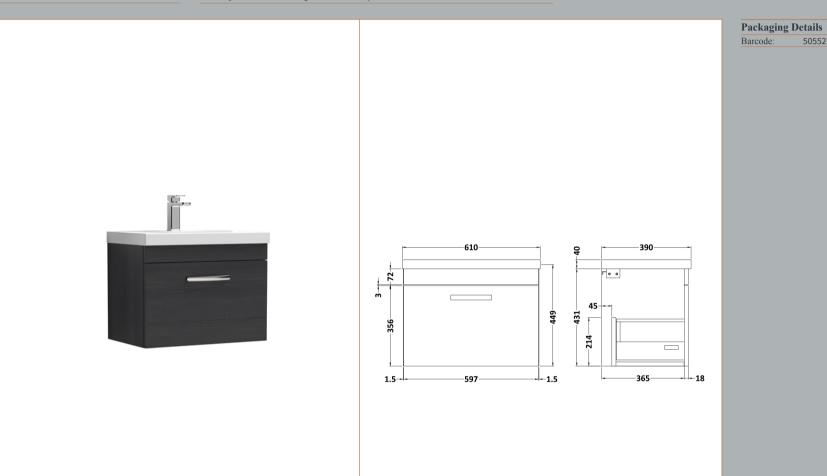
## TECHNICAL DATA SHEET



5055275899595



**Description:** 600 Wh Single Drawer Vanity & Basin 1



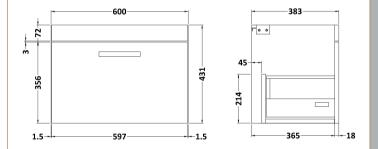
## TECHNICAL DATA SHEET

ROXOR

Sales Code: MOD683

**Description:** 600 Wall Hung Single Drawer Basin Unit





| Product Dimensions       |                           |  |  |
|--------------------------|---------------------------|--|--|
| Height (mm):             | 430                       |  |  |
| Width (mm):              | 600                       |  |  |
| Depth (mm):              | 383                       |  |  |
| Nett Weight (kg):        | 13                        |  |  |
| Packaging Dimensions     |                           |  |  |
| Height (mm):             | 450                       |  |  |
| Width (mm):              | 620                       |  |  |
| Depth (mm):              | 405                       |  |  |
| Gross Weight (kg):       | 13.5                      |  |  |
| Packaging Data           |                           |  |  |
| Box Colour:              | Brown Cardboard Box       |  |  |
| Box Qty:                 | 1                         |  |  |
| Label Size:              | 100 x 50                  |  |  |
| Label Colour:            | White Label               |  |  |
| Label Oty:               | 2                         |  |  |
| Outer Box Dimensions (If | Applicable)               |  |  |
| Height (mm):             | -pp                       |  |  |
| Width (mm):              |                           |  |  |
| Depth (mm):              |                           |  |  |
| Gross Weight (kg):       |                           |  |  |
| Barcode:                 | 5055275825587             |  |  |
| Product Details          |                           |  |  |
| Country of Origin:       | United Kingdom            |  |  |
| Fitting Instruction:     | No                        |  |  |
| CE & UKCA:               | N/A                       |  |  |
| FSC Certified Materials: | Yes                       |  |  |
| Colour:                  | Black Woodgrain           |  |  |
| Construction Method:     | Cam & Wood Dowel          |  |  |
| Construction Type:       | Rigid                     |  |  |
| Cabinet Finish:          | MFC Textured Woodgrain    |  |  |
| Fascia Finish:           | MFC Textured Woodgrain    |  |  |
| Cabinet Thickness (mm):  | 18                        |  |  |
| Fascia Thickness (mm):   | 18                        |  |  |
| Drawer Included:         | Yes                       |  |  |
| Drawer Type:             | 80mm High Metal Softclose |  |  |
| No of Shelves:           | 0                         |  |  |
| Hinge Type:              | Not Applicable            |  |  |
| Hinge Included:          | Not Applicable            |  |  |
| Adjustable Legs:         | No, Not Required          |  |  |
| Fixings Included:        | Yes                       |  |  |
| Handle Style:            | Contemporary              |  |  |
| Waste Shroud:            | Yes                       |  |  |
| Handle Included:         | Yes, Supplied             |  |  |
| Handle Type:             | D-Shape                   |  |  |

ROXOR

Sales Code: NVM013

**Description:** 600 Mid-Edged Basin 1 Th





| Product Dime         | nsions  |                               |                               |  |
|----------------------|---|-------------------------------|-------------------------------|--|
| Height (mm):         |   | 180                           |                               |  |
| Width (mm):          |   | 610                           |                               |  |
| Depth (mm):          |   | 390                           |                               |  |
| Nett Weight (kg)     |   | 11                            |                               |  |
| Packaging Di         | nensions  |                               |                               |  |
| Height (mm):         |   | 200                           |                               |  |
| Width (mm):          |   | 410                           |                               |  |
| Depth (mm):          |   | 630                           |                               |  |
| Gross Weight (kg     | g):   | 11                            |                               |  |
| Packaging Da         | ta  |                               |                               |  |
| Box Colour:          |   | Brown Cardboard Box - Printed |                               |  |
| Box Qty:             |   | 1                             |                               |  |
| Label Size:          |   | 100 x 50                      |                               |  |
| Label Colour:        |   | White Label                   |                               |  |
| Label Qty:           |   | 2                             |                               |  |
| Outer Box Di         | nensions (If App  | licable)                      |                               |  |
| Height (mm):         |   |                               |                               |  |
| Width (mm):          |   |                               |                               |  |
| Depth (mm):          |   |                               |                               |  |
| Gross Weight (kg     | g):   |                               |                               |  |
| Barcode:             |   | 505536904                     | 3415                          |  |
| Product Detai        | ls  |                               |                               |  |
| Country of Origi     | n:  | China                         |                               |  |
| Fitting Instruction: |   | No                            |                               |  |
| Certification: CI    | E & UKCA: No  | WRAS: N/                      | A WRAS No: N/A                |  |
| Product Material:    |   | Vitreous China                |                               |  |
| Fixing Supplied:     |   | No                            |                               |  |
| Pans/Bidets:         | Trap Style: Not A                                       | pplicable                     | Includes Seat: Not Applicable |  |
| Seats:               | Seat Type: Not Ap                                       | pplicable                     | Material: Not Applicable      |  |
|                      |   |                               | Hinge Type: Not Applicable    |  |
|                      | Hinge Material: Not Applicable                          |                               |                               |  |
| Cisterns:            | Operating Type: Not Applicable Fittings: Not Applicable |                               |                               |  |
|                      | Lever Type: Not   | Applicable                    |                               |  |
| Basins:              | Tap Hole: One Taphole                                   |                               | Chain Stay Hole: No           |  |
|                      | Template: Not Required                                  |                               | Waste Type Req: Slotted       |  |
|                      | Overflow Inc: Yes                                       |                               | Overflow Cover: Yes           |  |
|                      | Inner Bowl Depth (mm): 125mm                            |                               |                               |  |