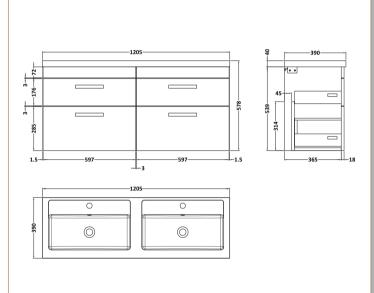
TECHNICAL DATA SHEET

ROXOR

Sales Code: ATH078C Description: 1200 Wh 4-Drawer Vanity & Double Basin



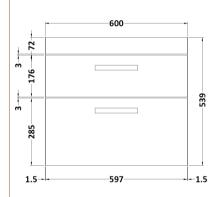


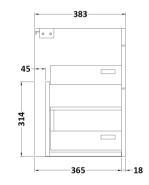
Packaging Details

Barcode: 5056211815426

Sales Code: MOC393 Description: 600 Wall Hung 2-Drawer Basin Unit








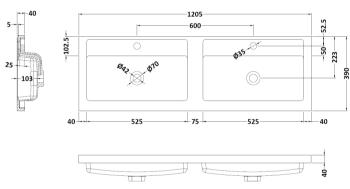
Handle Type:

| Product Dimensions | | |
|----------------------------|---------------------------|--|
| Height (mm): | 538 | |
| Width (mm): | 600 | |
| Depth (mm): | 383 | |
| Nett Weight (kg): | 20.5 | |
| Packaging Dimensions | | |
| Height (mm): | 560 | |
| Width (mm): | 620 | |
| Depth (mm): | 405 | |
| Gross Weight (kg): | 21 | |
| Packaging Data | | |
| Box Colour: | Brown Cardboard Box | |
| Box Qty: | 1 | |
| Label Size: | 100 x 50 | |
| Label Colour: | White Label | |
| Label Qty: | 2 | |
| Outer Box Dimensions (If A | Applicable) | |
| Height (mm): | | |
| Width (mm): | | |
| Depth (mm): | | |
| Gross Weight (kg): | | |
| Barcode: | 5055275870006 | |
| Product Details | | |
| Country of Origin: | China | |
| Fitting Instruction: | No | |
| CE & UKCA: | N/A | |
| FSC Certified Materials: | Yes | |
| Colour: | Gloss Grey | |
| Construction Method: | Cam & Wood Dowel | |
| Construction Type: | Rigid | |
| Cabinet Finish: | MFC Painted Gloss | |
| Fascia Finish: | Mdf Painted Gloss | |
| Cabinet Thickness (mm): | 16 | |
| Fascia Thickness (mm): | 18 | |
| Drawer Included: | Yes | |
| Drawer Type: | 80mm High Metal Softclose | |
| No of Shelves: | 0 | |
| Hinge Type: | Not Applicable | |
| Hinge Included: | Not Applicable | |
| Adjustable Legs: | No, Not Required | |
| Fixings Included: | Yes | |
| Handle Style: | Contemporary | |
| Waste Shroud: | Yes | |
| Handle Included: | Yes, Supplied | |

Strap

Sales Code: PMB424 Description: Double Polymarble Basin 1205 X 390





| Product Dime | | | |
|---|---|--------------------------------|--|
| Height (mm): | 390 | | |
| Width (mm): | 1205 | | |
| Depth (mm): | 157 | | |
| Nett Weight (kg) | | | |
| Packaging Dir | nensions | | |
| Height (mm): | 100 | | |
| Width (mm): | 1205 | | |
| Depth (mm): | 400 | | |
| Gross Weight (kg | g): 18.12 | 18.12 | |
| Packaging Dat | ta | | |
| Box Colour: | Brown (| Cardboard Box - Printed | |
| Box Qty: | 1 | | |
| Label Size: | 100 X | 50 | |
| Label Colour: | White L | abel | |
| Label Qty: | 2 | | |
| Outer Box Dir | nensions (If Applicable) | | |
| Height (mm): | | | |
| Width (mm): | | | |
| Depth (mm): | | | |
| Gross Weight (kg | g): | | |
| Barcode: | 5056211 | 1815136 | |
| Product Detai | ls | | |
| Country of Origin | n: China | | |
| Fitting Instruction | n: No | | |
| Certification: CE | E & UKCA: No WRAS: | N/A WRAS No: N/A | |
| Product Material: | Polyma | rble | |
| Fixing Supplied: | No | | |
| | | | |
| Pans/Bidets: | Trap Style: Not Applicable | Includes Seat: Not Applicable | |
| Seats: | Seat Type: Not Applicable | Material: Not Applicable | |
| - Scatts. | Function: Not Applicable Hinge Type: Not Applicable | | |
| Hinge Material: Not Applicable | | | |
| | Timge material. Not Applied | | |
| Cisterns: Operating Type: Not Applicable Fittings: Not Lever Type: Not Applicable | | cable Fittings: Not Applicable | |
| | | | |
| | Level Type. Not Applicable | - | |
| Basins: | Tap Hole: Two Tapholes | Chain Stay Hole: No | |
| | Template: Not Required | Waste Type Req: Slotted | |
| | Overflow Inc: Yes | Overflow Cover: Yes | |
| | Inner Bowl Depth (mm): 10 | | |
| | niner Bowr Depuir (milli). 10 | 5 111111 | |