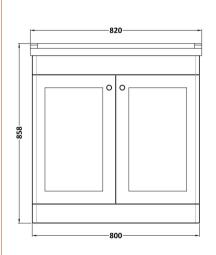
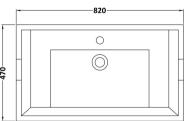
## TECHNICAL DATA SHEET

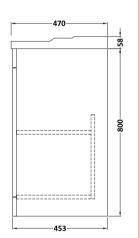
## ROXOR

Sales Code: CLC226F Description: 800 F/S 2-Door Unit & Basin 1Th







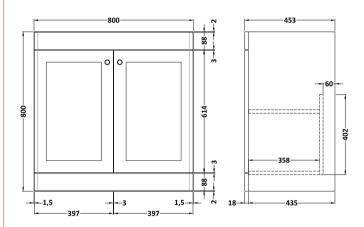


## **Packaging Details**

Barcode: 5056678416440

Sales Code: CLA226 Description: 800 F/S 2-Door Unit (800X800 X453)





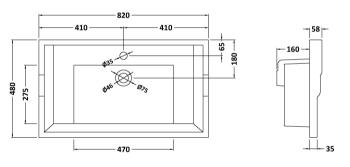
<b>Product Dimensions</b>	
Height (mm):	800
Width (mm):	800
Depth (mm):	453
Nett Weight (kg):	30.5
Packaging Dimensions	
Height (mm):	835
Width (mm):	825
Depth (mm):	480
Gross Weight (kg):	31
Packaging Data	
Box Colour:	Brown Cardboard Box
Box Qty:	1
Label Size:	100 x 50
Label Colour:	White Label
Label Qty:	2
<b>Outer Box Dimensions (If Appl</b>	icable)
Height (mm):	
Width (mm):	
Depth (mm):	
Gross Weight (kg):	
Barcode:	5056462643199
<b>Product Details</b>	
Country of Origin:	China
Fitting Instruction:	No
CE & UKCA:	N/A
FSC Certified Materials:	Yes
Colour:	Satin Grey
Construction Method:	Cam & Wood Dowel
Construction Type:	Rigid
Cabinet Finish:	MFC Painted Matt
Fascia Finish:	Mdf Painted Matt
Cabinet Thickness (mm):	18
Fascia Thickness (mm):	18
Drawer Included:	No
Drawer Type:	Not Applicable
No of Shelves:	1
Hinge Type:	95 Degree Clip-On Soft Close
Hinge Included:	Yes, Supplied
Adjustable Legs:	No, Not Required
Fixings Included:	Yes
Handle Style:	Traditional
Waste Shroud:	Not Applicable
Handle Included:	Yes, Supplied

Knob

Handle Type:

Sales Code: NLV005 Description: 800mm Traditional Basin 1 Th





Product Dime	ensions	
Height (mm):	210	
Width (mm):	820	
Depth (mm):	480	
Nett Weight (kg)		
Packaging Dir		
Height (mm):	260	
Width (mm):	840	
Depth (mm):	500	
Gross Weight (kg		
Packaging Da	-	
Box Colour:	Brown Cardboard Box - Printed	
Box Oty:	1	
Label Size:	100 x 50	
Label Colour:	White Label	
Label Qty:	2	
	mensions (If Applicable)	
Height (mm):		
Width (mm):		
Depth (mm):		
Gross Weight (kg	g):	
Barcode:	5055369043408	
<b>Product Detai</b>	ils	
Country of Origin	in: China	
Fitting Instructio		
Certification: CI	E & UKCA: N/A WRAS: N/A WRAS No: N/A	
Product Material	l: Vitreous China	
Fixing Supplied:	· No	
Tixing Supplied.		
Pans/Bidets:	Trap Style: Not Applicable Includes Seat: Not Applic	able
Seats:	Seat Type: Not Applicable Material: Not Applicable	
Scats.	Function: Not Applicable Hinge Type: Not Applicable	nle
	Hinge Material: Not Applicable	,,,,
	The state of the s	
Cisterns:	Operating Type: Not Applicable Fittings: Not Applicable	
Cisterns:	Lever Type: Not Applicable  Lever Type: Not Applicable	=
	Level Type. Not Applicable	
Basins:	Tap Hole: Three Tapholes Chain Stay Hole: No	
Dushiis.	Template: Not Required Waste Type Req: Slotted	
	Overflow Inc: Yes Overflow Cover: Yes	
	Inner Bowl Depth (mm): 140mm	