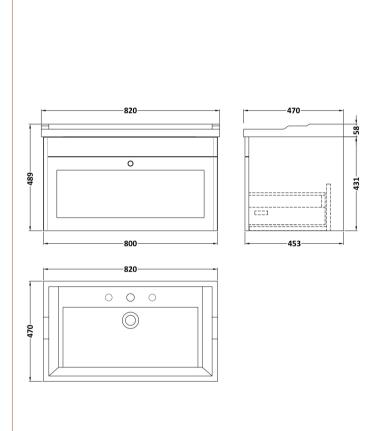
## TECHNICAL DATA SHEET

## ROXOR

Sales Code: CLC296G Description: 800 W/H 1-Drawer Unit & Basin 3Th



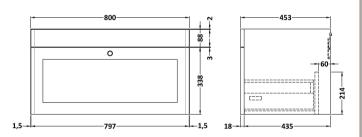


## **Packaging Details**

Barcode: 5056678416648

Sales Code: CLA296 Description: 800 W/H 1-Drawer Unit (431X800x453)





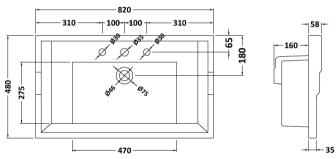
<b>Product Dimensions</b>	
Height (mm):	431
Width (mm):	800
Depth (mm):	453
Nett Weight (kg):	23
Packaging Dimensions	
Height (mm):	465
Width (mm):	825
Depth (mm):	480
Gross Weight (kg):	23.5
Packaging Data	
Box Colour:	Brown Cardboard Box
Box Qty:	1
Label Size:	100 x 50
Label Colour:	White Label
Label Qty:	2
Outer Box Dimensions (If	Applicable)
Height (mm):	
Width (mm):	
Depth (mm):	
Gross Weight (kg):	
Barcode:	5056462643311
<b>Product Details</b>	
Country of Origin:	China
Fitting Instruction:	No
CE & UKCA:	N/A
FSC Certified Materials:	Yes
Colour:	Satin Grey
Construction Method:	Cam & Wood Dowel
Construction Type:	Rigid
Cabinet Finish:	MFC Painted Matt
Fascia Finish:	Mdf Painted Matt
Cabinet Thickness (mm):	18
Fascia Thickness (mm):	18
Drawer Included:	Yes
Drawer Type:	80mm High Metal S/C Inc Galler
No of Shelves:	Not Applicable
Hinge Type:	Not Applicable
Hinge Included:	Not Applicable
Adjustable Legs:	No, Not Required
Fixings Included:	Yes
Handle Style:	Traditional
Waste Shroud:	Yes
Handle Included:	Yes, Supplied

Knob

Handle Type:

Sales Code: NLV035 Description: 800mm Traditional Basin 3Th





<b>Product Dime</b>	nsions
Height (mm):	218
Width (mm):	820
Depth (mm):	480
Nett Weight (kg)	: 21
Packaging Dir	nensions
Height (mm):	260
Width (mm):	840
Depth (mm):	500
Gross Weight (kg	g): 22
Packaging Dat	ta
Box Colour:	Brown Cardboard Box - Printed
Box Qty:	1
Label Size:	100 x 50
Label Colour:	White Label
Label Qty:	2
Outer Box Dir	mensions (If Applicable)
Height (mm):	
Width (mm):	
Depth (mm):	
Gross Weight (kg	g):
Barcode:	5055275830031
Product Detai	ls
Country of Origin	n: China
Fitting Instruction	
Certification: CE	E & UKCA: WRAS: WRAS No:
Product Material:	: Vitreous China
Fixing Supplied:	No
Pans/Bidets:	Trap Style: Not Applicable Includes Seat: Not Applicable
Seats:	Seat Type: Not Applicable Material: Not Applicable
	Function: Not Applicable Hinge Type: Not Applicable
	Hinge Material: Not Applicable
Cisterns:	Operating Type: Not Applicable Fittings: Not Applicable
	Lever Type: Not Applicable
Basins:	Tap Hole: Three Tapholes Chain Stay Hole: No
	T 1 ( )

Template: Not Required
Overflow Inc: Yes

Inner Bowl Depth (mm): 130mm

Waste Type Req: Slotted

Overflow Cover: Yes