
TECHNICAL DATA SHEET



Sales Code: DPF192D

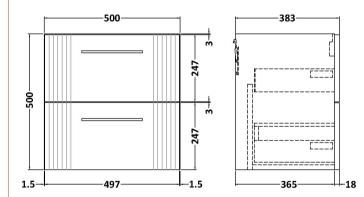
Description: 500 W/H 2-Drawer Vanity & Basin 3



ROXOR

Sales Code: FLT192

Description: 500 W/H 2-Drawer Unit



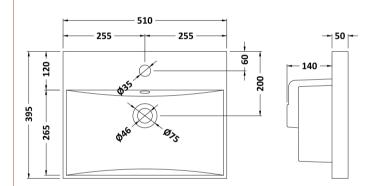
Product Dimensions	
Height (mm):	500
Width (mm):	500
Depth (mm):	383
Nett Weight (kg):	18.5
Packaging Dimensions	
Height (mm):	520
Width (mm):	520
Depth (mm):	405
Gross Weight (kg):	19
Packaging Data	
Box Colour:	Brown Cardboard Box - Printed
Box Oty:	0
Label Size:	0 x 0
Label Colour:	Not Applicable
Label Qty:	0
Outer Box Dimensions (If	Applicable)
Height (mm):	
Width (mm):	
Depth (mm):	
Gross Weight (kg):	
Barcode:	5056462655369
Product Details	
Country of Origin:	China
Fitting Instruction:	No
CE & UKCA:	
FSC Certified Materials:	Yes
Colour:	Satin White
Construction Method:	Cam & Wood Dowel
Construction Type:	Rigid
Cabinet Finish:	MFC Painted Gloss
Fascia Finish:	Mdf Painted Gloss
Cabinet Thickness (mm):	16
Fascia Thickness (mm):	18
Drawer Included:	Yes
Drawer Type:	80mm High Metal Softclose
No of Shelves:	0
Hinge Type:	Not Applicable
Hinge Included:	No
Adjustable Legs:	No, Not Required
Fixings Included:	Yes
Handle Style:	Modern
Waste Shroud:	Yes
Handle Included:	Yes, Supplied
Handle Type:	Finger Pull

ROXOR

Sales Code: NVM032

Description: 500 Thin Edged Basin 1Th





Product Dime	isions		
Height (mm):	170		
Width (mm):	510		
Depth (mm):	395		
Nett Weight (kg):			
Packaging Din	nensions		
Height (mm):	190		
Width (mm):	530		
Depth (mm):	415		
Gross Weight (kg			
Packaging Dat			
Box Colour:	Brown Cardboard Box - Printed		
Box Qty:	1		
Label Size:	100 x 50		
Label Colour:	White Label		
Label Qty:	2		
	nensions (If Applicable)		
Height (mm):			
Width (mm):			
Depth (mm):			
Gross Weight (kg			
Barcode:	5056211853411		
Product Detail			
Country of Origin			
Fitting Instruction			
Certification: CE Product Material:			
Fixing Supplied:	No		
Pans/Bidets:	Trap Style: Not Applicable Includes Seat: Not Applicable		
Seats:	Seat Type: Not Applicable Material: Not Applicable		
	Function: Not Applicable Hinge Type: Not Applicable		
	Hinge Material: Not Applicable		
Cistoma	Operating Type: Not Applicable Eittinger Net Applicable		
Cisterns:	Operating Type: Not Applicable Fittings: Not Applicable		
	Lever Type: Not Applicable		
Basins:	Tap Hole: One Taphole Chain Stay Hole: No		
	Template: Not Required Waste Type Reg: Slotted		
	Overflow Inc: Yes Overflow Cover: Yes		
	Inner Bowl Depth (mm): 125mm		