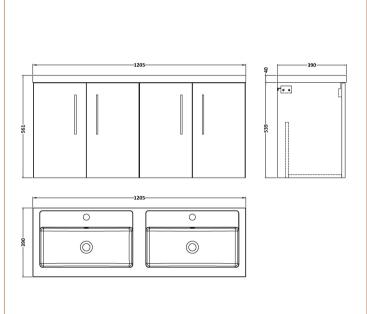
TECHNICAL DATA SHEET

ROXOR

Sales Code: ARN523C Description: 1200 Wh 4-Door Vanity & Double Basin



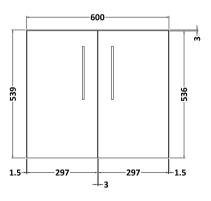


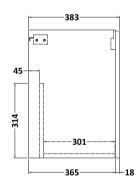
Packaging Details

Barcode: 5056462670171

Sales Code: NVF523N Description: 600 Wh 2-Door Unit (365 Deep)








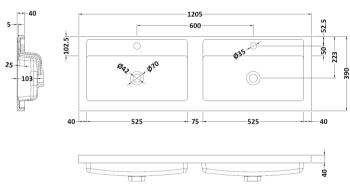
Handle Type:

Product Dimensions	
Height (mm):	539
Width (mm):	600
Depth (mm):	383
Nett Weight (kg):	14.2
Packaging Dimensions	
Height (mm):	560
Width (mm):	620
Depth (mm):	405
Gross Weight (kg):	14.7
Packaging Data	
Box Colour:	Brown Cardboard Box
Box Qty:	1
Label Size:	100 x 50
Label Colour:	White Label
Label Qty:	2
Outer Box Dimensions (If	Applicable)
Height (mm):	**
Width (mm):	
Depth (mm):	
Gross Weight (kg):	
Barcode:	5056462660271
Product Details	
Country of Origin:	United Kingdom
Fitting Instruction:	No
CE & UKCA:	N/A
FSC Certified Materials:	Yes
Colour:	Anthracite Woodgrain
Construction Method:	Cam & Wood Dowel
Construction Type:	Rigid
Cabinet Finish:	MFC Textured Woodgrain
Fascia Finish:	MFC Textured Woodgrain
Cabinet Thickness (mm):	18
Fascia Thickness (mm):	18
Drawer Included:	No
Drawer Type:	Not Applicable
No of Shelves:	0
Hinge Type:	95 Degree Clip-On Soft Close
Hinge Included:	Yes, Supplied
Adjustable Legs:	No, Not Required
Fixings Included:	Yes
Handle Style:	Contemporary
Waste Shroud:	No
Handle Included:	Yes, Supplied

D-Shape

Sales Code: PMB424 Description: Double Polymarble Basin 1205 X 390





Product Dime		
Height (mm):	390	
Width (mm):	1205	
Depth (mm):	157	
Nett Weight (kg)		
Packaging Dir	nensions	
Height (mm):	100	
Width (mm):	1205	
Depth (mm):	400	
Gross Weight (kg	g): 18.12	
Packaging Dat	ta	
Box Colour:	Brown (Cardboard Box - Printed
Box Qty:	1	
Label Size:	100 X	50
Label Colour:	White L	abel
Label Qty:	2	
Outer Box Dir	nensions (If Applicable)	
Height (mm):		
Width (mm):		
Depth (mm):		
Gross Weight (kg	g):	
Barcode:	5056211	1815136
Product Detai	ls	
Country of Origin	n: China	
Fitting Instruction	n: No	
Certification: CE	E & UKCA: No WRAS:	N/A WRAS No: N/A
Product Material:	Polyma	rble
Fixing Supplied:	No	
Pans/Bidets:	Trap Style: Not Applicable	Includes Seat: Not Applicable
Seats:	Seat Type: Not Applicable	Material: Not Applicable
- Scatts.	Function: Not Applicable Hinge Type: Not Applicable	
Hinge Material: Not Applicable		
	Timge material. Not Applied	
Cisterns: Operating Type: Not Applicable Fittings: Not Lever Type: Not Applicable		cable Fittings: Not Applicable
	Level Type. Not Applicable	-
Basins:	Tap Hole: Two Tapholes	Chain Stay Hole: No
	Template: Not Required	Waste Type Req: Slotted
	Overflow Inc: Yes	Overflow Cover: Yes
	Inner Bowl Depth (mm): 10	
	miler Bowr Depuir (milli). 10	5 111111