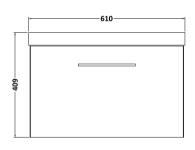
TECHNICAL DATA SHEET

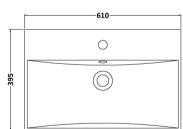
ROXOR

F 0 0

Sales Code: ARN522D Description: 600 Wh 1-Drawer Vanity & Basin 3





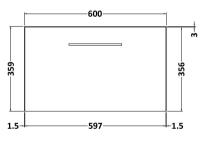


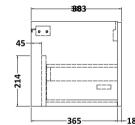


Barcode: 5056462667669

Sales Code: NVF522N Description: 600 Single Drawer Unit (365 Deep)







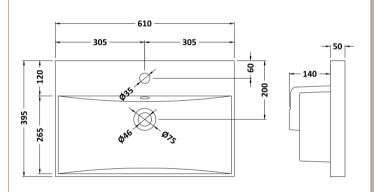
Product Dimensions	
Height (mm):	359
Width (mm):	600
Depth (mm):	383
Nett Weight (kg):	13
Packaging Dimensions	
Height (mm):	391
Width (mm):	632
Depth (mm):	391
Gross Weight (kg):	13.5
Packaging Data	
Box Colour:	Brown Cardboard Box
Box Qty:	1
Label Size:	100 x 50
Label Colour:	White Label
Label Qty:	2
Outer Box Dimensions (If Applicable)	
Height (mm):	
Width (mm):	
Depth (mm):	
Gross Weight (kg):	
Barcode:	5056462660837
Product Details	
Country of Origin:	United Kingdom
Fitting Instruction:	No
CE & UKCA:	N/A
FSC Certified Materials:	Yes
Colour:	Anthracite Woodgrain
Construction Method:	Cam & Wood Dowel
Construction Type:	Rigid
Cabinet Finish:	MFC Textured Woodgrain
Fascia Finish:	MFC Textured Woodgrain
Cabinet Thickness (mm):	18
Fascia Thickness (mm):	18
Drawer Included:	Yes
Drawer Type:	80mm High Metal S/C Inc Galler
No of Shelves:	0
Hinge Type:	Not Applicable
Hinge Included:	Not Applicable
Adjustable Legs:	No, Not Required
Fixings Included:	Yes
Handle Style:	Contemporary
Waste Shroud:	Yes
Handle Included:	Yes, Supplied

D-Shape

Handle Type:

Sales Code: NVM033 Description: 600 Thin Edged Basin 1Th





Product Dime	natons
Height (mm):	170
Width (mm):	610
Depth (mm):	395
Nett Weight (kg)	
Packaging Di	
Height (mm):	190
Width (mm):	630
Depth (mm):	415
Gross Weight (kg	-
Packaging Da	
Box Colour:	Brown Cardboard Box - Printed
Box Qty:	1
Label Size:	100 x 50
Label Colour:	White Label
Label Qty:	2
Outer Box Di	mensions (If Applicable)
Height (mm):	
Width (mm):	
Depth (mm):	
Gross Weight (kg	g):
Barcode:	5056211853428
Product Detail	ils
Country of Origi	in: China
Fitting Instructio	on: No
Certification: Cl	E & UKCA: No WRAS: N/A WRAS No: N/A
Product Material	l: Vitreous China
Fixing Supplied:	: No
Pans/Bidets:	Trap Style: Not Applicable Includes Seat: Not Applicable
Seats:	Seat Type: Not Applicable Material: Not Applicable
- Settes:	Function: Not Applicable Hinge Type: Not Applicable
	Hinge Material: Not Applicable
	Times material. Not Applicable
- C1	O C T NAME OF THE PROOF OF THE PARTY.
Cisterns:	Operating Type: Not Applicable Fittings: Not Applicable
	Lever Type: Not Applicable
Basins:	Tap Hole: One Taphole Chain Stay Hole: No
	Template: Not Required Waste Type Req: Slotted
	Overflow Inc: Yes Overflow Cover: Yes
	Inner Bowl Depth (mm): 125mm