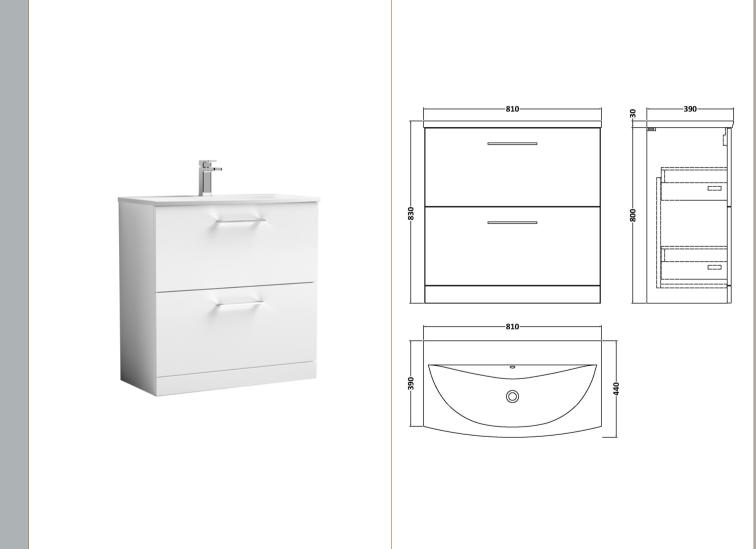
TECHNICAL DATA SHEET

ROXOR

Sales Code: ARN135G Description: 800 Fs 2-Drawer Vanity & Basin 4

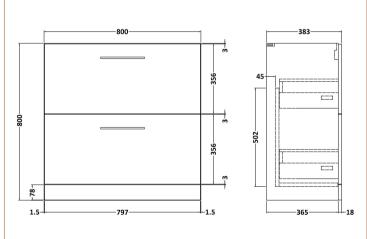


Packaging Details

Barcode: 5056462680576

Sales Code: NVF135 Description: 800 Fs 2-Drawer Unit (365 Deep)

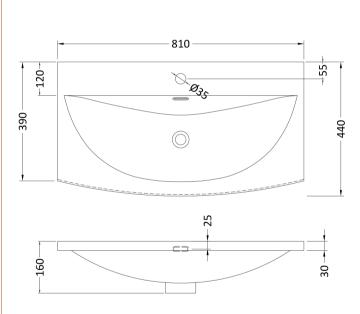




Product Dimensions	
Height (mm):	800
Width (mm):	800
Depth (mm):	383
Nett Weight (kg):	31.5
Packaging Dimensions	
Height (mm):	835
Width (mm):	832
Depth (mm):	391
Gross Weight (kg):	32
Packaging Data	
Box Colour:	Brown Cardboard Box - Printed
Box Qty:	0
Label Size:	0 x 0
Label Colour:	Not Applicable
Label Qty:	0
Outer Box Dimensions (If A	Applicable)
Height (mm):	
Width (mm):	
Depth (mm):	
Gross Weight (kg):	
Barcode:	5056462660714
Product Details	
Country of Origin:	China
Fitting Instruction:	No
CE & UKCA:	N/A
FSC Certified Materials:	Yes
Colour:	Gloss White
Construction Method:	Cam & Wood Dowel
Construction Type:	Rigid
Cabinet Finish:	MFC Painted Gloss
Fascia Finish:	Mdf Painted Gloss
Cabinet Thickness (mm):	16
Fascia Thickness (mm):	18
Drawer Included:	Yes
Drawer Type:	80mm High Metal S/C Inc Galler
No of Shelves:	0
Hinge Type:	Not Applicable
Hinge Included:	Not Applicable
Adjustable Legs:	No, Not Required
Fixings Included:	Yes
Handle Style:	Contemporary
Waste Shroud:	Yes
Handle Included:	Yes, Supplied
Handle Type:	D-Shape

Sales Code: NVM045 Description: 800 Curved Basin 1Th





Product Dime	nsions	
Height (mm):	160	
Width (mm):	810	
Depth (mm):	440	
Nett Weight (kg)	: 15	
Packaging Dir	nensions	
Height (mm):	190	
Width (mm):	830	
Depth (mm):	415	
Gross Weight (kg	g): 15.5	
Packaging Da	ta	
Box Colour:	Brown Cardboard Box	
Box Qty:	1	
Label Size:	100 x 50	
Label Colour:	White Label	
Label Qty:	2	
Outer Box Dir	nensions (If Applicable)	
Height (mm):		
Width (mm):		
Depth (mm):		
Gross Weight (kg	x):	
Barcode:	5056462620978	
Product Detai	ls	
Country of Origin	n: China	
Fitting Instruction		
Certification: CE	E & UKCA: No WRAS: N/A WRAS No: N/A	
Product Material	: Vitreous China	
Fixing Supplied:	No	
I ming puppireu.		
Pans/Bidets:	Trap Style: Not Applicable Includes Seat: Not Applicable	
Seats:	Seat Type: Not Applicable Material: Not Applicable	
	Function: Not Included Hinge Type: Not Relevant	
	Hinge Material: Not Applicable	
Cisterns:	Operating Type: Not Applicable Fittings: None Included	
<u> </u>	Lever Type: Not Applicable	
	27.00.000	
Basins:	Tap Hole: One Taphole Chain Stay Hole: No	
	Template: Not Required Waste Type Req: Slotted	
	Overflow Inc: Not Applicable Overflow Cover: Yes	
	Inner Bowl Depth (mm): 125mm	